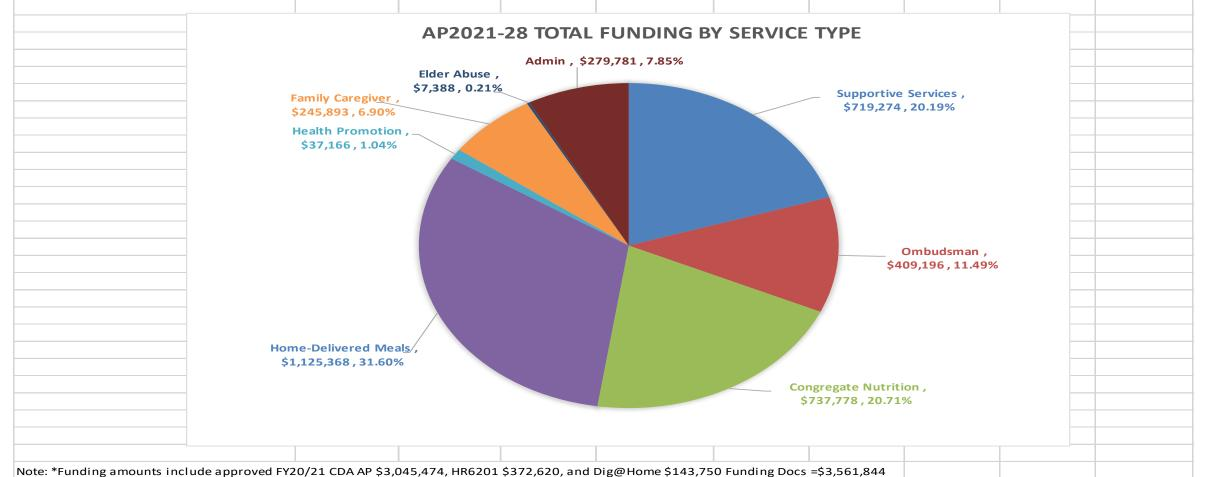


NS/AAA Fiscal Presentation

For Month Ending December 31, 2020

NS AAA Fiscal Team

PART I: FY20/21 AP, HR6201 Fa	mili	es First (Cor	onovirus	Re	esponse	Act	& CDA Dig	gni	ity at Hon	ne	Funding	Dis	ributio	n -	PSA 28	
A. TOTAL FEDERAL & STATE FUNDING (Fu	ındin	g Level and	d Alle	ocation Sta	tus			As of:	De	ecember 31	, 20	20					
	Su	ıpportive			Cc	ongregate		Home-		Health		Family					
	S	Services	On	nbudsman	N	lutrition	Del	ivered Meals	Р	romotion	C	aregiver	Eld	er Abuse		Admin	Total
Updated Baseline (Inc. Transfers)	\$	719,274	\$	409,196	\$	737,778	\$	1,125,368	\$	37,166	\$	245,893	\$	7,388	\$	279,781	\$ 3,561,84
One Time Only (OTO)	\$	-	\$	-	\$	-	\$	-	\$	-	\$	-	\$	-	\$	-	\$ -
*Total Funding - AP2021-28	\$	719,274	\$	409,196	\$	737,778	\$	1,125,368	\$	37,166	\$	245,893	\$	7,388	\$	279,781	\$ 3,561,84
Allocated Funds	\$	719,274	\$	409,196	\$	737,778	\$	1,125,368	\$	37,166	\$	245,893	\$	7,388	\$	279,781	\$ 3,561,84
Unallocated Funds	\$	-	\$	-	\$	-	\$	-	\$	-	\$	-	\$	-	\$	-	\$ -

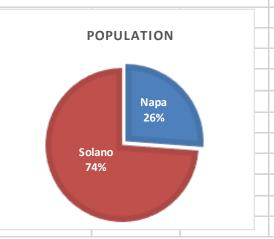


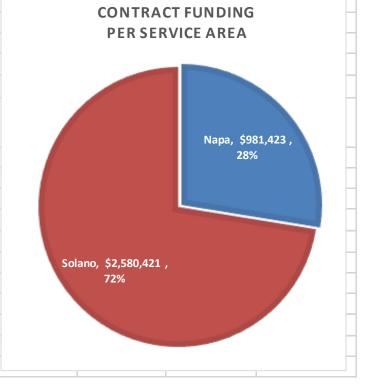
B. CONTRACT FUNDING ALLO	DCATIONS BY SERVICE AREA			As of:	December 3	1, 2020				
Service Area	Supportive Services	Ombudsman	Congregate Nutrition	Home- Delivered Meals	Health Promotion	Family Caregiver	Elder Abuse	Admin	Total	% to Total
Napa	\$ 180,277	\$ 164,250				\$ 64,350			\$ 895,999	25.16%
Solano	463,997	244,946	538,905		<u></u>	181,543	-		\$ 2,243,898	63.00%
Both	75,000	-	7,851	22,149	37,166	-	-	279,781		11.85%
Total	\$ 719,274	\$ 409,196	\$ 737,778	\$ 1,125,368	\$ 37,166	\$ 245,893	\$ 7,388	\$ 279,781	\$ 3,561,844	100.00%
		ts Serving r Solano		cts Serving Counties **						
Carries Area	Amount	0/	Amount	0/	Total	0/				

		J		U		
	Napa or	Solano	Both C	ounties **		
Service Area	Amount	%	Amount	%	Total	%
Napa	\$ 895,999	28.54%	\$ 85,424	20.25%	\$ 981,423	27.55%
Solano	2,243,898	71.46%	336,523	<i>79.75%</i>	\$ 2,580,421	72.45%
Total	\$ 3,139,897	100.00%	\$ 421,947	100.00%	\$ 3,561,844	100.00%

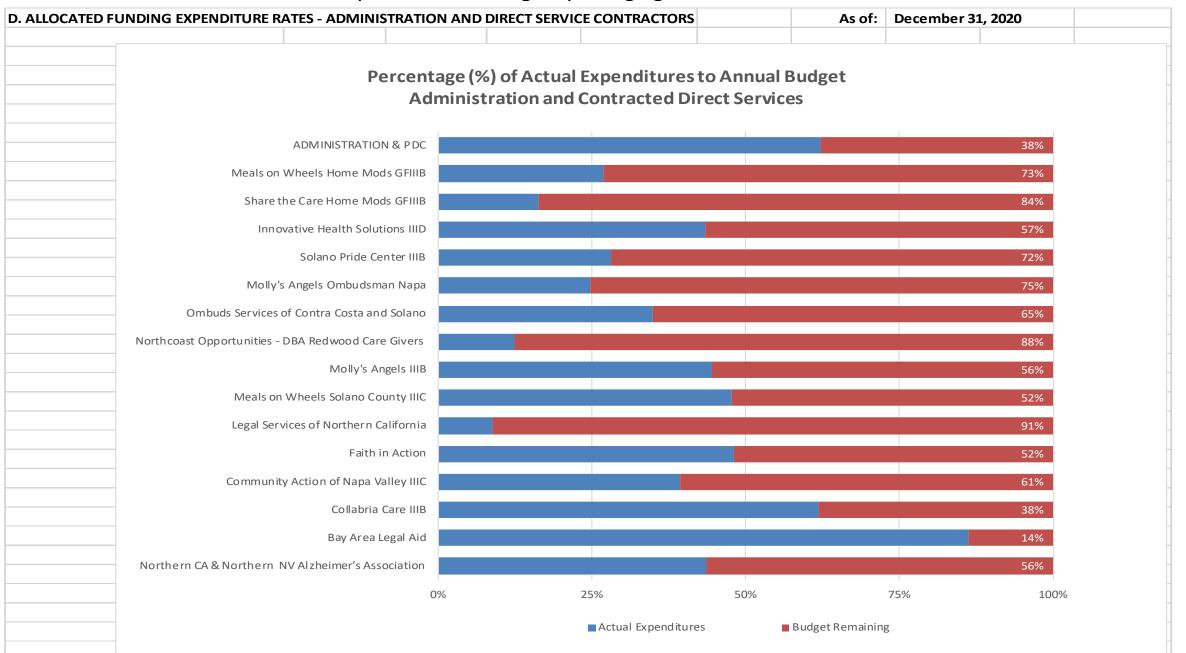
^{**}Percentage of allocations based on prorated share of population served in each County as Provided by California Department of Aging (2020 Data)

County	Population	%
Napa	38,005	26.17%
Solano	107,199	73.83%
Total	145,204	100.00%
	Napa Solano	Napa 38,005 Solano 107,199





Contracts Detail							Home-								-						
			Suppo			Congregate		Disea		Family		1									
Provider		a Contract Status	s Servi	ices C	Ombudsman	Nutrition	Meals	Preven	ition	Caregiver	Elde	r Abuse او	Adm	ministration	*Tota	al Budget	Claims	Paid	Bal Re	Remaining	Details of Services
Northern CA & Northern NV Alzheimer's					J	1	1					J				J				ļ	
	Solano	Executed	\$		\$ -	\$ -			- 9		\$		\$	- !	**********	30,000	-	13,069	_		Family Caregiver
Bay Area Legal Aid	Napa	Executed	\$ 2	21,963	\$ -	\$ -	\$ -	\$	- (\$ -	\$		\$	- !	\$	21,963	\$	18,942	\$	3,021	Supportive Services: Legal Services
	Napa	Executed	\$ 5	58,568			***************************************	\$	- (\$ -	\$		\$	-	\$	58,568		36,236		<u>`</u>	Supportive Services: Information and Assistance, Outreach, Registry, Case Management
Community Action of Napa Valley IIIC	Napa	Executed	\$	- (\$ -	\$ 191,022	\$ 288,712	\$	- (\$ -	\$		\$	-	\$	479,734		189,073	_	290,661	Congregate Meals, Home Delivered Meals and Nutrition Education
Faith in Action	Solano	Executed	\$ 7	70,000											\$	70,000	\$	33,597	\$	36,403	Transportation
Legal Services of Northern California	Solano	Executed	\$ 7	70,000	\$ -	\$ -	\$ -	\$	- (\$ -	\$		\$	- !	\$	70,000	\$	6,178	\$	63,822	Supportive Services: Legal Services
Meals on Wheels Solano County IIIC	Solano	Executed	\$	- (\$ -	\$ 538,905	\$ 814,507	\$	- (\$ -	\$	-	\$	-	\$	1,353,412	\$ 6	646,617	\$	706,795	Congregate Meals, Home Delivered Meals, and Nutrition Education
Molly's Angels IIIB	Napa	Executed	\$ 6	65,889	\$ -	\$ -	\$ -	\$	- (\$ -	\$	-	\$	-	\$	65,889	\$	29,312	\$	36,577	Supportive Services: Transportation and Telephone Reassurance
Northcoast Opportunities - DBA Redwood																	***************************************				
Care Givers	Solano	Executed	\$	- (\$ -	\$	\$ -	\$	- (\$ 126,543	, \$	-	\$	- !	\$	126,543	\$	15,650	\$	110,893	Family Caregiver
Ombuds Services of Contra Costa and				***************************************									*****								
Solano	Solano	Executed	\$	- 5	\$ 244,946	\$	\$ -	\$	- (\$ -	\$	-	\$	- !	\$	244,946	\$	85,577	\$	159,369	Ombudsman Services and Elderly Abuse Prevention
Molly's Angels Ombudsman Napa	Napa	Executed	\$	- (\$ 164,250	\$ -	\$ -	\$	- (\$ -	\$	7,388	\$		\$	171,638	\$	42,370	\$	129,268	Ombudsman Services and Elder Abuse Prevention
Solano Pride Center IIIB	Solano	Executed	\$ F	68,479	\$ -	\$ -	\$ -	\$	- (\$ -	\$	-	\$		\$	68,479	\$	19,173	\$	49,306	Peer Counseling, Case Management, Telephone Reassurance
Innovative Health Solutions IIID	Both	Executed	\$	- (\$ -	\$ -	\$ -	\$ 37	7,166	\$ -	\$	-	\$		\$	37,166	\$	16,141	\$	21,025	Health Promotion: Fall Prevention
Share the Care Home Mods GFIIIB	Napa	Executed	\$ 3	33,857	\$ -	\$ -	\$ -	\$	- (\$ -	\$	-	\$		\$	33,857	\$	5,521	\$	28,336	Supportive Services: Home Mods-Fall Prevention
Meals on Wheels Home Mods GFIIIB	Solano	Executed	\$ 0	95,518	\$ -	\$ -	\$ -	\$	- (\$ -	\$	-	\$	-	\$	95,518	\$	25,575	\$	69,943	Supportive Services: Home Mods-Fall Prevention
Ombuds Services of Contra Costa and			***************************************	***************************************				***************************************	***************************************		Marara	***************************************	*******		**********		***************************************	***************************************			
Solano IIIB	Solano	Executed	\$ 7.	75,000	\$ -	\$ -	\$ -	\$	- 5	\$ -	\$	-	\$	- !	\$	75,000	\$	22,070	\$	52,930	Supportive Services: Information and Assistance, Outreach, Telephone Reassurance
			***************************************	***************************************							Marara	***************************************	******				***************************************	***************************************			Supportive Services: Information and Assistance, Outreach, Telephone Reassurance, Case
Meals on Wheels IIIB	Solano	Executed	\$8	85,000	\$	\$ -	\$ -	\$	- 9	\$ -	\$	-	\$	- !	\$	85,000	\$	24,348	\$	60,652	Management
Stella Wu-Chu IIIC	Both	Executed	\$	- (\$ -	\$ 7,851	\$ 22,149	\$	- (\$ -	\$	-	\$		\$	30,000	\$	14,250	\$		Senior Nutrition Program Guidance, Inspection and Education
Collabria Care IIIE	Napa	Executed	\$	- (\$ -	\$ -	\$ -	\$	- (\$ 64,350	, \$	-	\$	- :	\$	64,350	\$	15,936	\$	48,414	Caregiver: Information Services, Access Assistance, Support Services, Respite Care
Innovative Health Solutions IIIE	Solano	Executed	\$	- (\$ -	\$ -	\$ -	\$	- (\$ 25,000	\$	-	\$		\$	25,000	\$	-	\$	25,000	Family Caregiver
Napa / Solano Area Agency on Aging	Both	Executed	\$ 7.	75,000	\$	\$	\$ -	\$	- (\$ -	\$	-	\$	279,781	\$	354,781	\$ 2	220,404	\$	134,377	Administration, Program Development & Coordination (PDC)
Total			\$ 71	19,274	\$ 409,196	\$ 737,778	\$ 1,125,368	\$ 37	7,166	\$ 245,893	, \$	7,388	\$	279,781	\$	3,561,844	\$ 1,4	480,039	\$	2,081,805	
Pending Status:															1						
(1) Awaiting contractor's signature																					
(2) Awaiting scope of work and budget doc	cuments														1						
(3) Request for Proposal (RFP)															1						
Note: *Funding amounts include approved	d FY20/21 CDA	AP \$3,045,474, H	R6201\$	372,620,	, and Dig@Ho	me \$143,750 F	unding Docs =	<i>=</i> \$3,561,8	,44						1						
											_										



PART II: FY 20-21 SNAP-Ed (fund	ding	thru Se	p 20	21)										
TOTAL FEDERAL & STATE FUNDING (Fund	ding Le	evel, Allo	ation	Status an	d Clai	ms Paid)				As of:	December 3	1, 2020		
CalFresh/SNAP-Ed	Tota	ıl Funding		llocated Funds		llocated unds	Cla	ims Paid to Date		location				
SNAP-Ed Admin	\$	9,426	\$	9,426	\$	-	\$	1,424	\$	8,002				
*Innovative Health Solutions Contract	\$	84,840		84,840		-	\$	-	\$	84,840				
Total Funding	\$	94,266	\$	94,266	\$	-	\$	1,424	\$	92,842				
														.
*Innovative Health Solution	ns Contr	act \$ -						,	\$84,84	40				
*Innovative Health Solution	ns Contr	act \$ -						\$	\$84,84	40				ı
*Innovative Health Solution	ns Contr	act \$-						\$	\$84,84	40				
		act \$-	58,002					\$	\$84,84	40				

\$30,000

Claims Paid to Date

\$40,000

Allocation Remaining

\$50,000

\$60,000

\$70,000

\$80,000

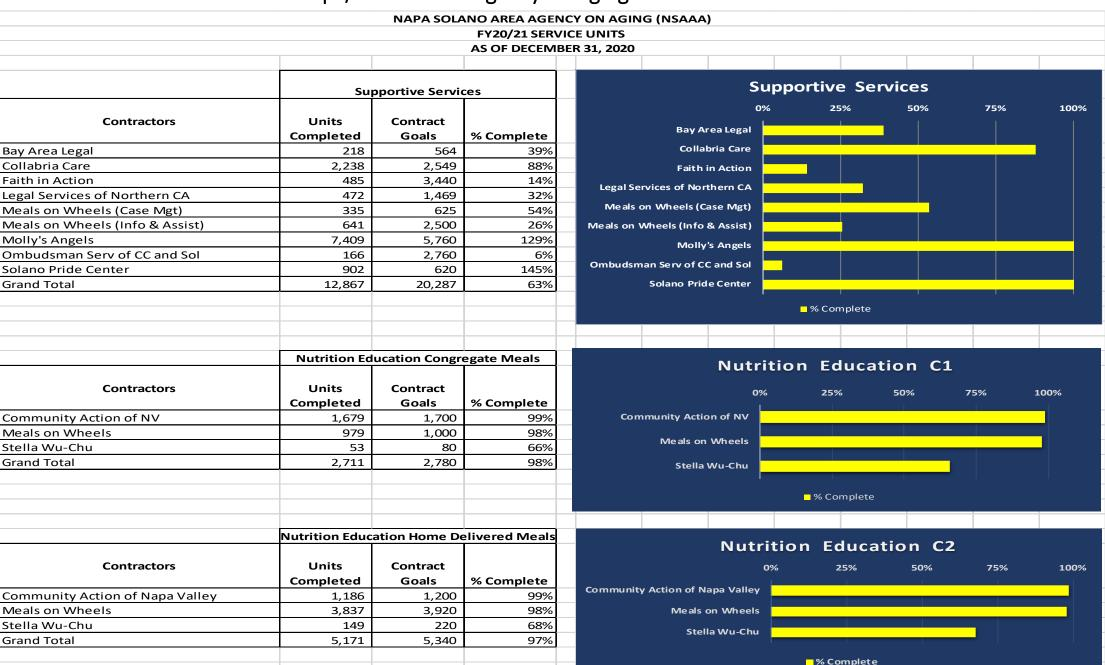
\$90,000

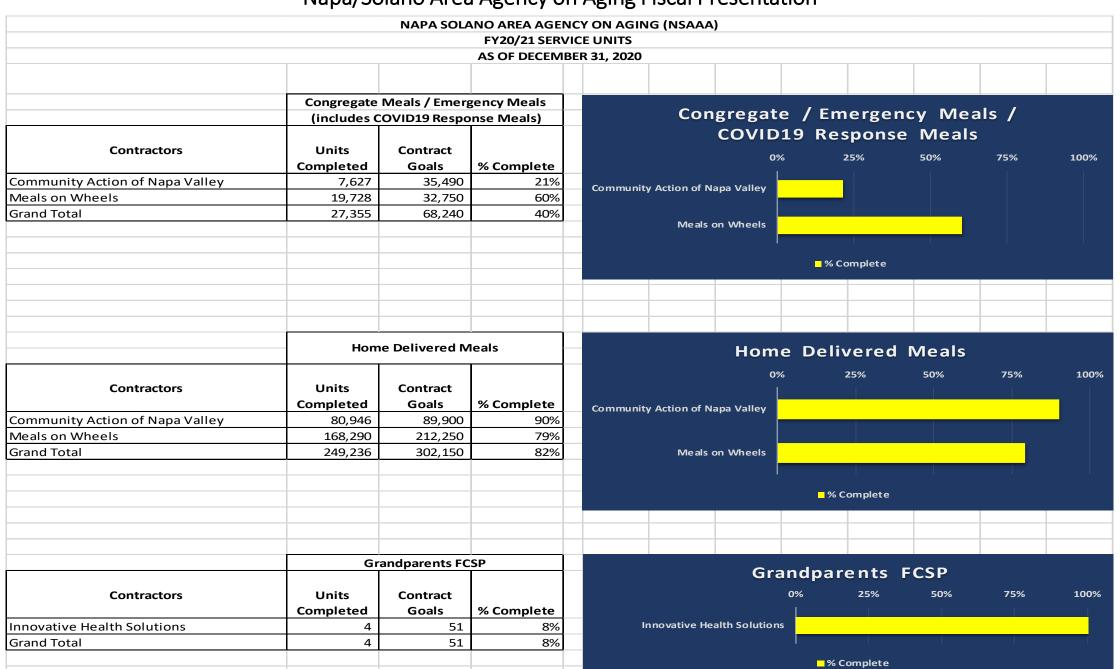
\$20,000

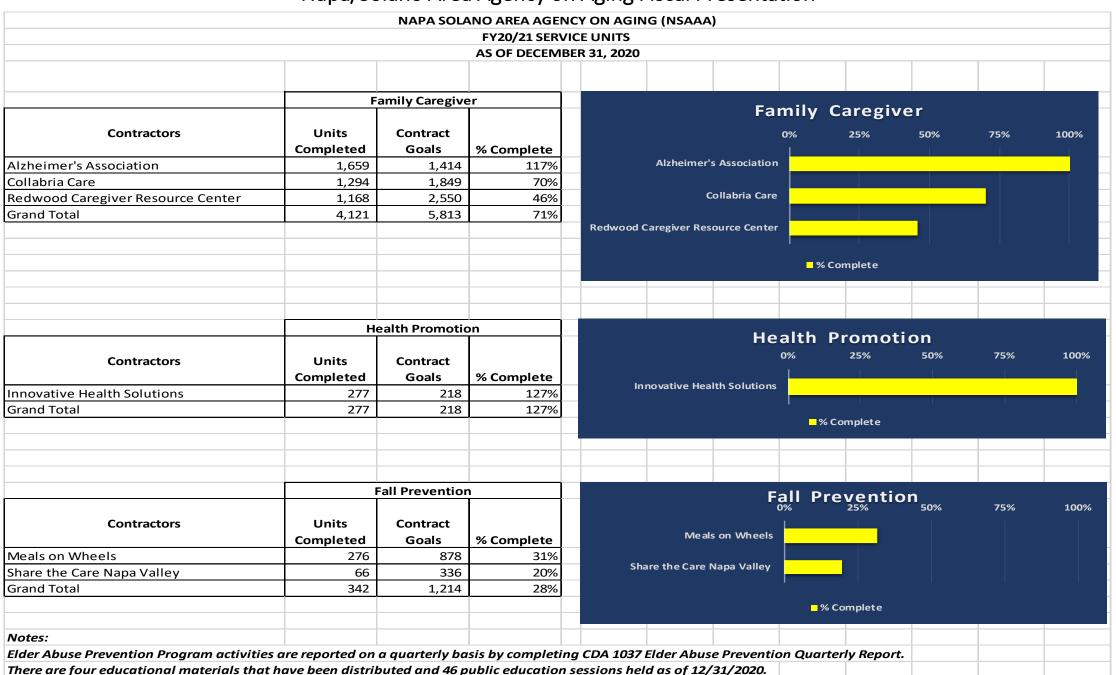
\$-

\$10,000

^{*}The contractor "Innovative Health Solutions" will coordinate and provide Tai Chi for Arthritis and Health Promotion program training, Bingocize excercise and movement for seniors, and senior nutrition instruction to promote healthy food and drink choices, and coordinate with our SNAP-Ed partners to increase access & resources for evidencebased physical, and nutritional activities for seniors.







FY 20/21 CARES Act HR748 Funding	Distribution	Decision Mat	rix - Funding	Distributed T	hru 12/31/	2021
HR748 CARES Act Funding Consists of:		\$1,180,975	Admin:			\$1,180,975
NSAAA FY2021 HR748 CARES Act \$ Distro	Direct	FY2021	FY2021	FY2021	FY2021	FY2021
(20/21 CDA Stats Napa-26.17%/Sol-73.83%)	Services	Sup Svc	Ombuds	Hm Del Meal	Fam Care	Total
Provider (FY20/21)	Service Area	SS\$+/(-)	OM\$+/(-)	HM\$+/(-)	FC\$+/(-)	Ttl\$+/(-)
Nor CA Nor NV Alzheimer's Assn2	Solano	\$ -	\$ -	\$ -	\$ -	\$ -
Bay Area Legal Aid	Napa	\$ -	\$ -	\$ -	\$ -	\$ -
Collabria Care	Napa	\$ 10,000	\$ -	\$ -	\$ 34,238	\$ 44,238
Community Action of Napa Valley	Napa	\$ -	\$ -	\$ 184,979	\$ -	\$ 184,979
Faith in Action-Solano2	Solano	\$ -	\$ -	\$ -	\$ -	\$ -
Legal Services of Nor California	Solano	\$ -	\$ -	\$ -	\$ -	\$ -
Meals on Wheels Solano County?	Solano	\$ -	\$ -	\$ -	\$ -	\$ -
Molly's Angels®	Napa	\$ 20,577	\$ -	\$ -	\$ -	\$ 20,577
Northcoast Oppor - Redwood Care	Solano	\$ -	\$ -	\$ -	\$ 50,000	\$ 50,000
Ombuds Svcs of CC and Solano	Solano	\$ 20,000	\$ 25,121	\$ -	\$ -	\$ 45,121
Molly's Angels Ombuds Napa⊡	Napa	\$ -	\$ 10,303	\$ -	\$ -	\$ 10,303
Solano Pride Center ?	Solano	\$ -	\$ -	\$ -	\$ -	\$ -
Innovative Health Sol-Napa®	Napa	\$ -	\$ -	\$ -	\$ -	\$ -
Innovative Health Sol-Solano®	Solano	\$ 175,473	\$ -	\$ 49,118	\$ 46,590	\$ 271,181
Share the Care Home Mods	Napa	\$ -	\$ -	\$ -	\$ -	\$ -
Meals on Wheels Home Mods	Solano	\$ -	\$ -	\$ -	\$ -	\$ -
Stella Wu-Chu-Napa®	Napa	\$ -	\$ -	\$ -	\$ -	\$ -
Stella Wu-Chu-Solano🛚	Solano	\$ - \$ 38,714	\$ -	\$ -	\$ -	\$ -
FRC - Cash/Material Aid	Napa	\$ 38,714	\$ -	\$ 11,286		\$ 50,000
FRC - Cash/Material Aid	Solano	\$ 29,418	\$ -	\$ 340,622	\$ 14,536	\$ 384,576
SC Direct Services - Napa	Napa	\$ -	\$ -	\$ -	\$ -	\$ -
SC Direct Services - Solano	Solano	\$ -	\$ -	\$ 120,000	\$ -	\$ 120,000
Undistributed - Napa	Napa	\$ -	\$ -	\$ -	\$ -	\$ -
Undistributed - Solano	Solano	\$ -	\$ -	\$ -	\$ -	\$ -
Total Direct Service Funding	Napa/Solano		\$ 35,424	\$ 706,005	\$145,364	\$1,180,975
NSAAA FY2021 Dir Svc CARES Funding Distro	Direct	FY2021	FY2021	FY2021	FY2021	FY2021
(2021 CDA Stats Napa-26.17% / Solano-73.8)		Sup Svc	Ombuds	Hm Del Meal		Total
Total Funding (\$)	Service Area	-	OM\$+/(-)	HM\$+/(-)	FC\$+/(-)	Ttl\$+/(-)
Total \$ Napa	Napa \$	\$ 69,291	\$ 10,303	\$ 196,265		\$ 310,097
Total \$ Solano	Solano \$	\$ 224,891	\$ 25,121		\$111,126	\$ 870,878
Total Funding	Napa/Solano		\$ 35,424		\$145,364	
Total Funding Check		\$ -	\$ -	\$ -	\$ -	\$ -
					\	\- <u>-</u>
NSAAA FY2021 Dir Svc CARES Funding Distro	Direct	FY2021	FY2021	FY2021	FY2021	FY2021
(2021 CDA Stats Napa-26.17% / Solano-73.8)		Sup Svc	Ombuds	Hm Del Meal		Total
Total Funding (%)	Service Area	-	OM\$+/(-)	HM\$+/(-)	FC\$+/(-)	Ttl\$+/(-)
Total % Napa	Napa %	23.55%				
Total % Solano	Solano %	76.45%				tanananananananananananan
Total % Check	Napa/Solano					
NSAAA FY2021 Dir Svc + Admin CARES Distro	Dir Svc +	FY2021	FY2021	FY2021	FY2021	FY2021
(2021 CDA Stats Napa-26.17% / Solano-73.8)		Sup Svc	Ombuds	Hm Del Meal		Total
Total Funding (\$)	Service Type	-	OM\$+/(-)	HM\$+/(-)	FC\$+/(-)	Ttl\$+/(-)
Total Direct Services	Direct	\$ 294,182	\$ 35,424	\$ 706,005		\$1,180,975
	Direct	Q 234.102 P	9 33.424	. 3 /00.003		
Total Administration	Admin	\$ 294,182	\$ 35,424	\$ 700,003	\$ -	\$ -

NSAAA Vendor Funding Levels	Compared FY	181	9 thru FY202	1 as	of:	EO	M Dec 20
NSAAA Actual & Proj (2021) Funding Da	ita by FY	FY1	819	FY1	920	FY2	2021
(2021 CDA Stats at Napa-26.17% / Solan	io-73.83%)	Tot	al	Tot	al	To	tal
Provider (FY20/21)	Service Area	181	.9TL	192	OTL	202	21TL
Nor CA Nor NV Alzheimer's Assn	Solano	\$	23,400	\$	24,732	\$	30,000
Bay Area Legal Aid🛽	Napa	\$	31,529	\$	50,000	\$	50,000
Collabria Care	Napa	\$	164,321	\$	215,000	\$	238,588
Community Action of Napa Valley 2	Napa	\$	213,090	\$	470,084	\$	664,713
Faith in Action-Napa2	Napa	\$	6,054	\$	3,976	\$	-
Faith in Action-Solano	Solano	\$	82,514	\$	121,024	\$	70,000
Choice in Aging [□]	Solano	\$	91,529	\$	50,000	\$	-
Legal Services of Nor California?	Solano	\$	47,346	\$	60,000	\$	70,000
Meals on Wheels - IIIC	Solano	\$	586,316	\$	1,256,104	\$1	L,353,412
Meals on Wheels - IIIB Sup Svc	Solano	\$	-	\$	-	\$	85,000
Meals on Wheels - IIIB Hm Mods	Solano	\$	-	\$	71,000	\$	95,518
Molly's Angels?	Napa	\$	44,417	\$	75,000	\$	95,577
Molly's Angels Ombuds Napa	Napa	\$	-	\$	-	\$	171,638
PSA4 (Gtr Sac) Ombudsman Napa	Napa	\$	77,285	\$	172,331	\$	-
Northcoast Oppor - Redwood Care ?	Solano	\$	56,000	\$	127,764	\$	176,543
Ombuds Svcs of CC and Solano	Solano	\$	87,616	\$	241,136	\$	270,067
Ombuds Svcs of CC and Solano	Solano	\$	-	\$		\$	95,000
Solano Transportation Authority?	Solano	\$	75,000	\$	50,000	\$	-
Solano Pride Center	Solano	\$	-	\$	48,409	\$	68,479
Innovative Health Sol-Napa🛚	Napa	\$	-	\$	8,655	\$	16,269
Innovative Health Sol-Solano?	Solano	\$	-	\$	23,993	\$	317,078
Share the Care Home Mods ?	Napa	\$	-	\$	15,000	\$	33,857
Stella Wu-Chu-Napa?	Napa	\$	2,651	\$	7,953	\$	7,851
Stella Wu-Chu-Solano🛚	Solano	\$	7,349	\$	22,047	\$	22,149
FRC - Napa	Napa	\$	-	\$		\$	50,000
FRC - Solano	Solano	\$	-	\$	-	\$	384,576
NSAAA Dir Sup Svc Napa	Napa	\$	-	\$	-	\$	-
NSAAA Dir Sup Svc Solano	Solano	\$	-	\$	-	\$	120,000
PDC Activities	Napa	\$	-	\$	-	\$	19,628
PDC Activities	Solano	\$	-	\$	_	\$	55,372
NSAAA Actual & Proj (2021) Funding Da			819	FY1	920		2021
Total Funding		\$	1,596,417	\$	3,114,208	\$4	1,561,315

Napa/Solano Area Agency on Aging Vendor Funding Levels By Fiscal Year

NSAAA Vendor Funding Levels	Compared FY	<mark>1819</mark>	thru FY202	1 as c	of:	EOM D	ec 20
NSAAA Actual & Proj (2021) Funding Da	ta by FY	FY18	319	FY19	20	FY2021	
(2021 CDA Stats at Napa-26.17% / Solan	o-73.83%)	Tota	al	Tota	ı	Total	
Total Funding (\$)	Service Area	1819	9TL	1920	TL	2021TL	
Total \$ Napa	Napa \$	\$	539,347	\$	1,017,999	\$1,348	,121
Total \$ Solano	Solano \$	\$	1,057,070	\$	2,096,209	\$3,213	,194
Total Funding		\$	1,596,417	\$	3,114,208	\$4,561	.,315
Total Funding Check		\$	<u>-</u>	\$	-	\$	-
210 2 2 2 1 5 1 1		4040		4	.c.	FOM D	
NSAAA Vendor Funding Levels	Compared FY	1819	thru FY202	T as c)T:	EOM D	ec 20
NSAAA Vendor Funding Levels NSAAA Actual & Proj (2021) Funding Da		1819 FY18		FY19		FY2021	
	ita by FY		319		20		
NSAAA Actual & Proj (2021) Funding Da	ita by FY	FY18 Tota	319 al	FY19	20 I	FY2021	
NSAAA Actual & Proj (2021) Funding Da (2021 CDA Stats at Napa-26.17% / Solan	nta by FY no-73.83%)	FY18 Tota	319 al	FY19 Tota 1920	20 I	FY2021 Total 2021TL	
NSAAA Actual & Proj (2021) Funding Da (2021 CDA Stats at Napa-26.17% / Solan Total Funding (%)*	ta by FY o-73.83%) Service Area	FY18 Tota	319 al ЭТL	FY19 Tota 1920	20 TL	FY2021 Total 2021TL	
NSAAA Actual & Proj (2021) Funding Da (2021 CDA Stats at Napa-26.17% / Solan Total Funding (%)* Total % Napa*	o-73.83%) Service Area Napa %	FY18 Tota	319 al 9TL 33.78%	FY19 Tota 1920	20 I ITL 32.69%	FY2021 Total 2021TL 29	9.56%
NSAAA Actual & Proj (2021) Funding Da (2021 CDA Stats at Napa-26.17% / Solan Total Funding (%)* Total % Napa* Total % Solano*	o-73.83%) Service Area Napa %	FY18 Tota	319 al 9TL 33.78% 66.22%	FY19 Tota 1920	20 I OTL 32.69% 67.31%	FY2021 Total 2021TL 29	9.56% 0.44%
NSAAA Actual & Proj (2021) Funding Da (2021 CDA Stats at Napa-26.17% / Solan Total Funding (%)* Total % Napa* Total % Solano*	sta by FY o-73.83%) Service Area Napa % Solano %	FY18 Tota 1819	319 DTL 33.78% 66.22% 100.00%	FY19 Tota 1920	20 I OTL 32.69% 67.31% 100.00%	FY2021 Total 2021TL 29	9.56%).44%



Questions? Thank you!