

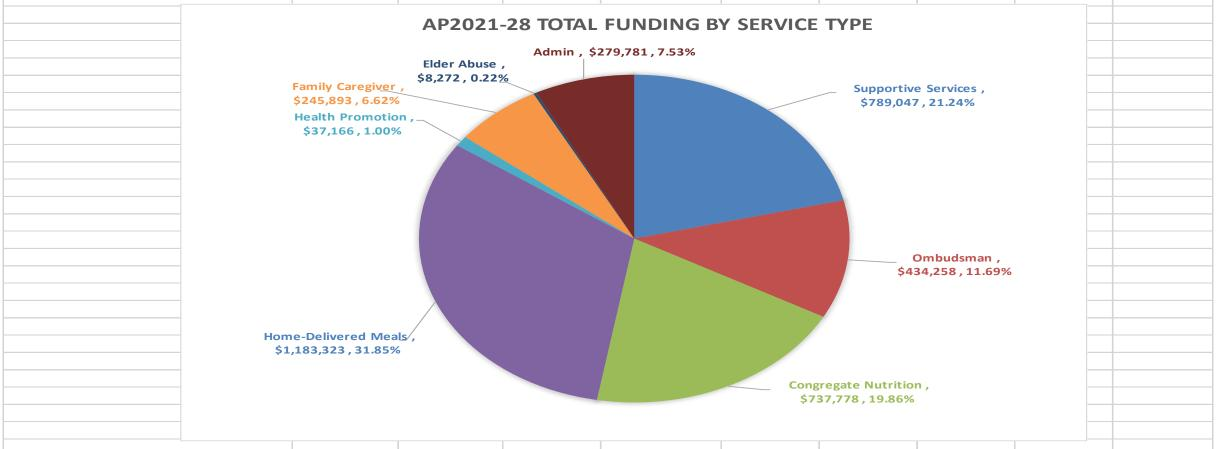
NS/AAA Fiscal Presentation

For Month Ending April 30, 2021

NS AAA Fiscal Team

PART I: FY20/21 AP, HR6201 Fai	milies First C	Coronovirus	Response A	Act & CDA Dig	nity at Hon	ne Funding	Disribution	n - PSA 28	

A. TOTAL FEDERAL & STATE FUNDING (Fu	ındir	g Level and	llA b	ocation Sta	tus)			As of:	Аp	ril 30, 2021	L					
	Sı	upportive			Cc	ongregate		Home-		Health		Family				
	9	Services	On	nbudsman	N	lutrition	Del	ivered Meals	Pr	omotion	С	aregiver	Eld€	er Abuse	Admin	Total
Updated Baseline (Inc. Transfers)	\$	789,047	\$	434,258	\$	737,778	\$	1,183,323	\$	37,166	\$	245,893	\$	8,272	\$ 279,781	\$ 3,715,518
One Time Only (OTO)	\$	-	\$	-	\$	-	\$	-	\$	-	\$	-	\$	-	\$ -	\$ -
*Total Funding - AP2021-28	\$	789,047	\$	434,258	\$	737,778	\$	1,183,323	\$	37,166	\$	245,893	\$	8,272	\$ 279,781	\$ 3,715,518
Allocated Funds	\$	789,047	\$	434,258	\$	737,778	\$	1,183,323	\$	37,166	\$	245,893	\$	8,272	\$ 279,781	\$ 3,715,518
Unallocated Funds	\$	-	\$	-	\$	-	\$	-	\$	-	\$	-	\$	-	\$ -	\$ -
						_						_			_	



Note: *Funding amounts include approved FY20/21 CDA AP w/A1 \$3,199,148, HR6201 \$372,620, and Dig@Home \$143,750 Funding Docs =\$3,715,518

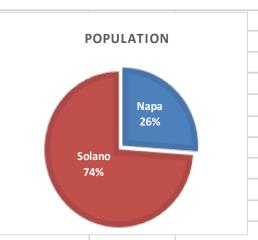
None/Colone Area Agency on Aging Figure Dresentation

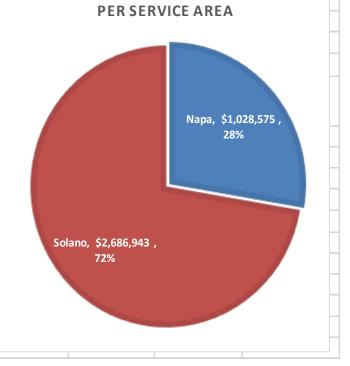
R CONTRACT FUNDING ALL	OCATIONS BY SERVICE AREA			As of:	April 30, 202	1					
D. CONTRACT FORDING ALL	OCATIONS DI SERVICE AREA			A3 01.	April 30, 202	_					
Service Area	Supportive Services	Ombudsman	Congregate Nutrition	Home- Delivered Meals	Health Promotion	Family Caregiver	Elder Abuse	Admin	Total	% to Total	
Napa	\$ 213,704	\$ 177,170				\$ 64,350		-	\$ 951,185	25.60%	
Solano	531,042	257,088	538,905		<u> </u>	181,543	-	-	\$ 2,373,085	63.87%	
Both	44,301		7,851	22,149	37,166	-	-	279,781	\$ 391,248	10.53%	
Total	\$ 789,047	\$ 434,258	\$ 737,778	\$ 1,183,323	\$ 37,166	\$ 245,893	\$ 8,272	\$ 279,781	\$ 3,715,518	100.00%	
		s Serving		acts Serving							
	Napa o	Solano	Both C	Counties **						_	
Service Area	Amount	%	Amount	%	Total	%		CONTRACT FUNDING			
Nana	\$ 951 185	28 61%	\$ 77 390	10 78%	\$ 1.028.575	27 68%		CONTINA	CITONDING		

	Napa or	Solano	Both C	ounties **		
Service Area	Amount	%	Amount	%	Total	%
Napa	\$ 951,185	28.61%	\$ 77,390	19.78%	\$ 1,028,575	27.68%
Solano	2,373,085	71.39%	313,858	80.22%	\$ 2,686,943	72.32%
Total	\$ 3,324,270	100.00%	\$ 391,248	100.00%	\$ 3,715,518	100.00%

^{**}Percentage of allocations based on prorated share of population served in each County as Provided by California Department of Aging (2020 Data)

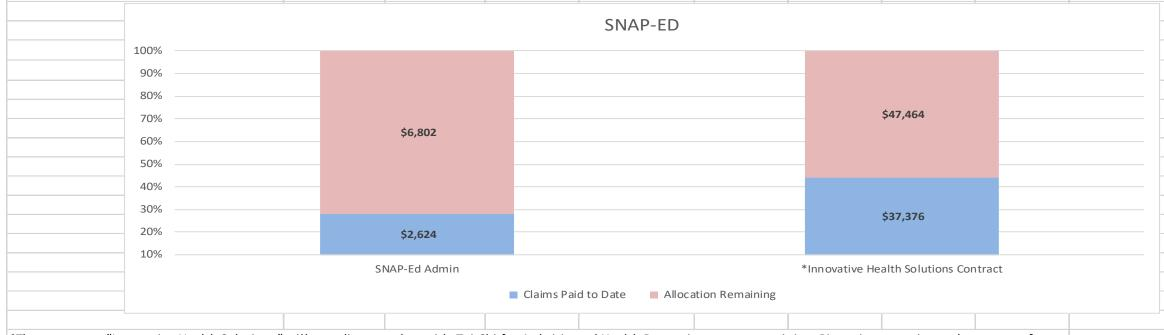
	County	Population	%
	Napa	38,005	26.17%
	Solano	107,199	73.83%
	Total	145,204	100.00%
Note: *Funding amounts include approved FY20/21			
CDA AP w/A1 \$3,199,148, HR6201 \$372,620, and			
Dig@Home \$143,750 Funding Docs =\$3,715,518			





·		٢	Supportive		Conf	gregate	Home- Delivered	Diseas	se	Family									
Provider Service A	rea Contract Sta	.atus	Services	Ombudsma	an Nut	itrition	Meals	Prevent	tion	Caregiver	Elde	er Abuse	Administr	ation '	*Total Budg	et	Claims Paid	Bal Remaining	Details of Services
Northern CA & Northern NV Alzheimer's			-																
Association Solano	Executed	d \$	\$ -	\$ -	\$		\$ -	\$	- \$	30,000	\$	-	\$	- \$	30,0	00 \$	28,388	\$ 1,612	Family Caregiver
Bay Area Legal Aid Napa	Executed	d \$	\$ 21,963	\$ -	\$	- (\$ -	\$	- \$	-	\$	-	\$	- \$	21,9	63 \$	18,225	\$ 3,738	Supportive Services: Legal Services
Collabria Care IIIB Napa	Executed	d \$	\$ 58,568	\$ -	\$	- (\$ -	\$	- \$	-	\$	-	\$	- \$	58,5	68 \$	12,424	\$ 46,144	Supportive Services: Info and Assist, Outreach, Registry, Case Mgmt
Community Action of Napa Valley IIIC Napa	Executed	d \$	\$ -	\$ -	\$ 1	191,022	\$ 296,667	\$	- \$, -	\$	-	\$	- \$	\$ 487,68	89 \$	327,358	\$ 160,331	Congregate Meals, Home Delivered Meals and Nutrition Education
Faith in Action Solano	Executed	J \$	\$ 70,000											\$	70,0	00 \$	46,656	\$ 23,344	Transportation
Legal Services of Northern California Solano	Executed	d \$	\$ 70,000	\$ -	\$	- (\$ -		- \$, -	\$	-	\$	- \$	70,0	00 \$	41,776	\$ 28,224	Supportive Services: Legal Services
Meals on Wheels Solano County IIIC Solano	Executed	d \$	<u></u>		\$ 53	538,905	\$ 864,507	\$	- \$	-	\$	-	\$	- \$	\$ 1,403,4	12 \$	1,190,202	\$ 213,210	Congregate Meals, Home Delivered Meals, and Nutrition Education
Molly's Angels IIIB Napa	Executed	d \$	\$ 99,316	; \$ -	\$	(\$ -	\$	- \$, -	\$	-	\$	- \$	99,3	16 \$	62,020	\$ 37,296	Supportive Services: Transportation and Telephone Reassurance
Northcoast Opportunities - DBA Redwood										***************************************					***************************************				
Care Givers Solano	Executed	d \$	ا - ز	\$ -	\$	-	\$ -	\$	- \$	126,543	\$	-	\$	- \$	\$ 126,54	43 \$	84,169	\$ 42,374	Family Caregiver
Ombuds Services of Contra Costa and										***************************************			***************************************		***************************************				
Solano Solano	Executed	d\$	ا ـ _ ن	\$ 257,088	.8 \$	- !	\$ -	\$	- \$	-	\$	-	\$	- \$	\$ 257,08	88 \$	161,768	\$ 95,320	Ombudsman Services and Elderly Abuse Prevention
Molly's Angels Ombudsman Napa Napa	Executed	d \$		\$ 177,170	0 \$	- (\$ -	\$	- \$	-	\$	8,272	\$	- \$	\$ 185,4	42 \$	84,968	\$ 100,474	Ombudsman Services and Elder Abuse Prevention
Solano Pride Center IIIB Solano	Executed	d \$	\$ 68,479	\$ -	\$	- (\$ -	\$	- \$	-	\$	-	\$	- \$	68,4	79 \$	43,921	\$ 24,558	Peer Counseling, Case Management, Telephone Reassurance
Innovative Health Solutions IIID Both	Executed	d \$	\$ -	\$ -	\$	- (\$ -	\$ 37	,166 \$	-	\$	-	\$	- \$	37,1	66 \$	16,141	\$ 21,025	Health Promotion: Fall Prevention
Share the Care Home Mods GFIIIB Napa	Executed	d \$	\$ 33,857	\$ -	\$	- (\$ -	\$	- \$	-	\$	-	\$	- \$	33,8	57 \$	23,714	\$ 10,143	Supportive Services: Home Mods-Fall Prevention
Meals on Wheels Home Mods GFIIIB Solano	Executed	d \$	\$ 95,518	\$ -	\$	- (\$ -	\$	- \$	-	\$	-	\$	- \$	95,5	18 \$	64,907	\$ 30,611	Supportive Services: Home Mods-Fall Prevention
Ombuds Services of Contra Costa and			,								1								
Solano IIIB Solano	Executed	d\$	\$ 75,000	\$	\$	-	\$ -	\$	- \$, -	\$	-	\$	- \$	75,0	00 \$	45,139	\$ 29,861	Supportive Services: Info and Assist, Outreach, Tel Reassure
Meals on Wheels IIIB Solano	Executed	d \$	\$ 85,000	\$ -	\$	_ (\$ -	\$	- \$	-	\$	-	\$	- \$	85,0	00 \$	66,185	\$ 18,815	Supportive Services: Info and Assist, Outreach, Tel Reassure, Case Mgmt
Stella Wu-Chu IIIC Both	Executed	d \$	- د	\$ -	\$	7,851	\$ 22,149	\$	- \$	-	\$	-	\$	- \$	30,0	00 \$	28,750	\$ 1,250	Senior Nutrition Program Guidance, Inspection and Education
Collabria Care IIIE Napa	Executed	d \$	' - 'ډ	\$ -	\$	- (\$ -	\$	- \$	64,350	\$	-	\$	- \$	64,3	50 \$	15,936	\$ 48,414	Caregiver: Info Services, Access Assistance, Support Services, Respite Care
Innovative Health Solutions IIIE Solano	Executed	d \$	ٔ - د	\$ -	\$	-	\$ -	\$	- \$	25,000	\$	-	\$	- \$	25,0	00 \$	17,081	\$ 7,919	Family Caregiver
Family Readiness Ctr IIIB Both	Executed	d \$	\$ 36,801	\$ -	\$	- (\$ -	\$	- \$	-	\$	-	\$	- \$	36,8	01 \$	-	\$ 36,801	Supportive Services: Cash Aid/Material Assistance
D Kaljian PDC IIIB Both	Executed	d \$	\$ 7,500	\$ -	\$	- (\$ -	\$	- \$	-	\$	-	\$	- \$	7,5	00 \$	3,219	\$ 4,281	Supportive Services: Public Information & PDC
Food Bank IIIB Solano	Executed	d \$	\$ 67,045	\$ -	\$	- !	\$ -	\$	- \$	-	\$	-	\$	- \$	67,0	45 \$	· -	\$ 67,045	Supportive Services: Cash Aid/Material Assistance
Napa / Solano Area Agency on Aging Both	Executed	d \$	ٔ ذ	\$ -	\$	- !	\$ -	\$	- \$	-	\$	-	\$ 279	9,781 \$	\$ 279,78	81 \$	274,271	\$ 5,510	Administration, Program Development & Coordination (PDC)
Total		\$	789,047 د	\$ 434,25	7 \$ 8ر	<i>1</i> 37,778	\$ 1,183,323	\$ 37	,166 \$	245,893	\$	8,272	\$ 279	9,781 \$	\$ 3,715,53	18 \$	2,657,218	\$ 1,058,300	
Pending Status:			,																
(1) Awaiting contractor's signature			,																
(2) Awaiting scope of work and budget documents			7																
(3) Request for Proposal (RFP)																			
Note: *Funding amounts include approved FY20/21 C	.DA AP w/A1 \$3,	199,148	8, HR6201 \$?	372,620, and	Dig@Ho	me \$143	,750 Funding D	ocs =\$3,	715,518										

PART II: FY 20-21 SNAP-Ed (fund	ding	thru Sep	20	021)								
TOTAL FEDERAL & STATE FUNDING (Fund	ling L	evel, Alloc	atio	n Status an	d Cl	aims Paid)			As of:	April 30, 202	<u> </u>	
CalFresh/SNAP-Ed	Tot	al Funding		Allocated Funds	Ur	nallocated Funds	Cla	aims Paid to Date	llocation			
SNAP-Ed Admin	\$	9,426	\$	9,426	\$	-	\$	2,624	\$ 6,802			
*Innovative Health Solutions Contract	\$	84,840	\$	84,840	\$	-	\$	37,376	\$ 47,464			
Total Funding	\$	94,266	\$	94,266	\$	-	\$	40,000	\$ 54,266			



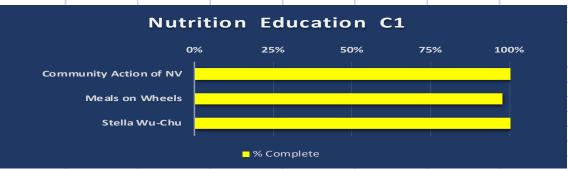
^{*}The contractor "Innovative Health Solutions" will coordinate and provide Tai Chi for Arthritis and Health Promotion program training, Bingocize excercise and movement for seniors, and senior nutrition instruction to promote healthy food and drink choices, and coordinate with our SNAP-Ed partners to increase access & resources for evidence-based physical, and nutritional activities for seniors.

NAPA SOLANO AREA AGENCY ON AGING (NSAAA) FY20/21 SERVICE UNITS AS OF APRIL 30, 2021

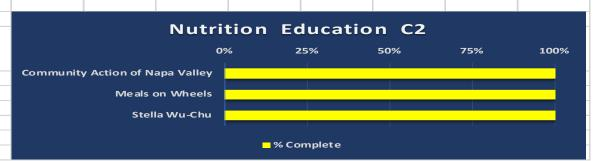
	Su	pportive Servi	ces
Contractors	Units Completed	Contract Goals	% Complete
Bay Area Legal	281	564	50%
Collabria Care	3,738	2,549	147%
Faith in Action	1,526	1,600	95%
Legal Services of Northern CA	936	1,469	64%
Meals on Wheels (Case Mgt)	550	625	88%
Meals on Wheels (Info & Assist)	1,848	2,500	74%
Molly's Angels	7,308	5,760	127%
Ombudsman Serv of CC and Sol	676	1,050	64%
Solano Pride Center	1,420	620	229%
Grand Total	18,282	16,737	109%

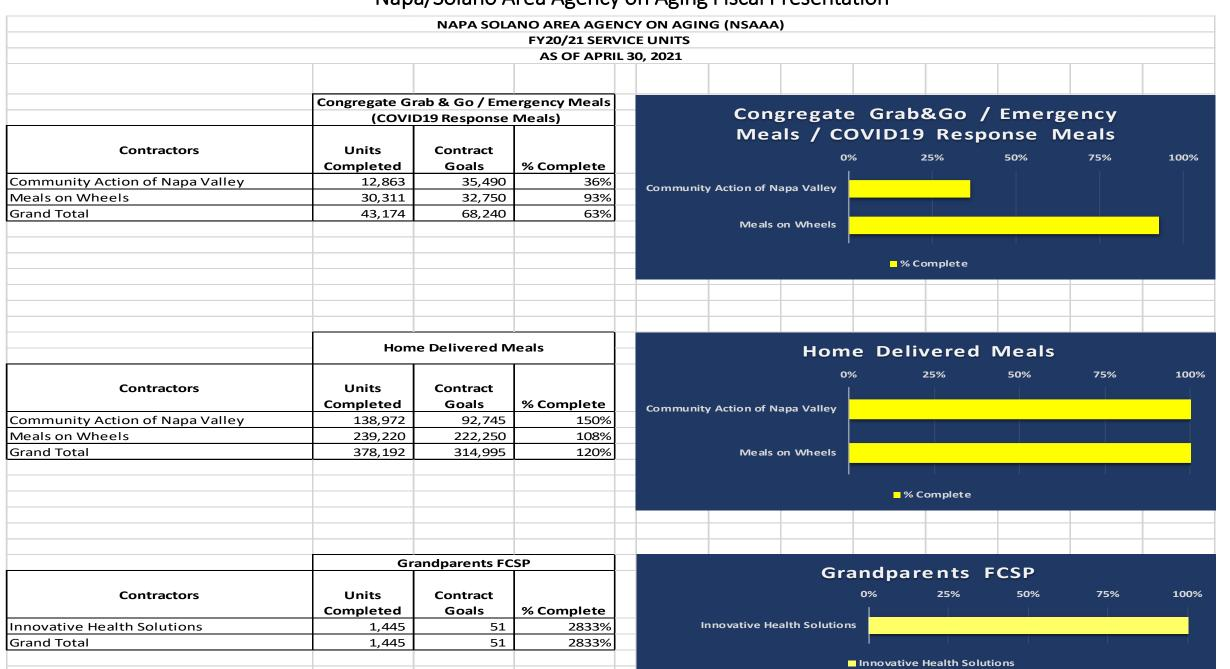


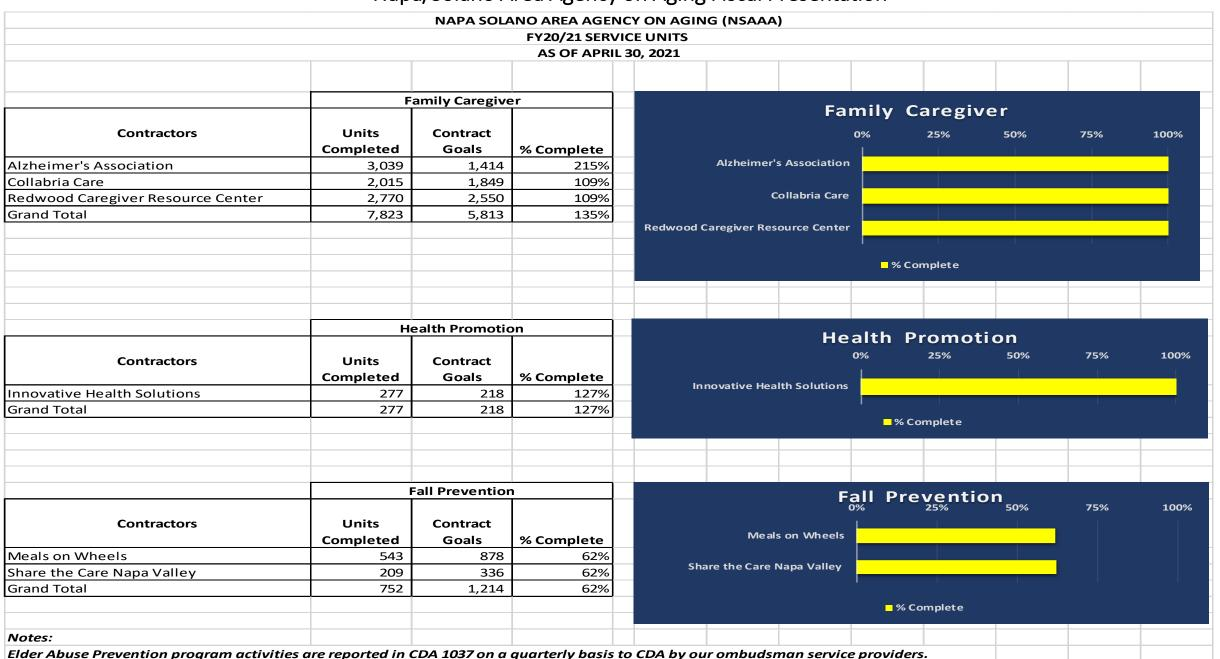
	Nutrition Ed	lucation Congre	egate Meals
Contractors	Units Completed	Contract Goals	% Complete
Community Action of NV	1,943	1,700	114%
Meals on Wheels	979	1,000	98%
Stella Wu-Chu	82	80	103%
Grand Total	3,005	2,780	108%



	Nutrition Educ	ation Home De	livered Meals
Contractors	Units Completed	Contract Goals	% Complete
Community Action of Napa Valley	1,372	1,200	114%
Meals on Wheels	4,816	3,920	123%
Stella Wu-Chu	233	220	106%
Grand Total	6,420	5,340	120%







Legal service program activities are reported in CDA 1022 on a quarterly basis to CDA by our legal service providers.

FY 20/21 CARES Act HR748 Funding Dis						
HR748 CARES Act Funding Consists of:				: \$ - -	•	\$ 1,180,975
NSAAA FY2021 HR748 CARES Act \$ Distro	Direct	FY2021	FY2021	FY2021	FY2021	FY2021
(20/21 CDA Stats Napa-26.17%/Sol-73.83%)	Services	Sup Svc	Ombuds	Hm Del Meal		Total
Provider (FY20/21)	Service Area	,	OM\$+/(-)	HM\$+/(-)	FC\$+/(-)	TtI\$+/(-)
Nor CA Nor NV Alzheimer's Assn	Solano	\$ -	\$ -	\$ -	\$ -	\$ -
Bay Area Legal Aid	Napa	\$ -	\$ -	<u> </u>	\$ -	\$ -
Collabria Care	Napa	\$ 10,000	\$ -	\$ -	\$ 34,238	\$ 44,238
Community Action of Napa Valley	Napa	\$ 30,000	\$ -	\$ 154,979	\$ -	\$ 184,979
Faith in Action-Solano	Solano	\$ -	\$ -	\$ -	\$ -	\$ -
Legal Services of Nor California	Solano	\$ -	\$ -	\$ -	\$ -	\$ -
Meals on Wheels Solano County	Solano	\$ -	\$ -	\$ -	\$ -	\$ -
Molly's Angels	Napa	\$ 20,577	\$ -	\$ -	\$ -	\$ 20,577
Northcoast Oppor - Redwood Care	Solano	\$ -	\$ -	\$ -	\$ 50,000	\$ 50,000
Ombuds Svcs of CC and Solano	Solano	\$ 20,000	\$ 25,121	\$ -	\$ -	\$ 45,121
Molly's Angels Ombuds Napa	Napa	\$ -	\$ 10,303	\$ -	\$ -	\$ 10,303
Solano Pride Center	Solano	\$ -	\$ -	\$ -	\$ -	\$ -
Innovative Health Sol-Napa	Napa	\$ -	\$ -	\$ -	\$ -	\$ -
Innovative Health Sol-Solano	Solano	\$ 163,181	\$ -	\$ 108,000	\$ -	\$ 271,181
Share the Care Home Mods	Napa	\$ -	\$ -	\$ -	\$ -	\$ -
Meals on Wheels Home Mods	Solano	\$ -	\$ -	\$ -	\$ -	\$ -
Stella Wu-Chu-Napa	Napa	\$ -	\$ -	\$ -	\$ -	\$ -
Stella Wu-Chu-Solano	Solano	\$ -	\$ -	\$ -	\$ -	\$ -
FRC - Cash/Material Aid	Napa	\$ 50,000	\$ -	\$ -	\$ -	\$ 50,000
FRC - Cash/Material Aid	Solano	\$ 384,576	\$ -	\$ -	\$ -	\$ 384,576
SC Direct Services - Napa	Napa	\$ -	\$ -	\$ -	\$ -	\$ -
SC Direct Services - Solano	Solano	\$ 120,000	\$ -	\$ -	\$ -	\$ 120,000
Undistributed - Napa	Napa	\$ -	\$ -	\$ -	\$ -	\$ -
Undistributed - Solano	Solano	\$ -	\$ -	\$ -	\$ -	\$ -
Total Direct Service Funding	Napa/Solano		\$ 35,424	\$ 262,979	\$ 84,238	\$1,180,975
rotal Bricer service randing	i dapay sola no	7 730,334	, , ,,,,,,,,,,,,,,,,,,,,,,,,,,,,,,,,,,,	7 202,373	1 7 0-7,230	7 1,100,575
NSAAA FY2021 Dir Svc CARES Funding Distro	Direct	FY2021	FY2021	FY2021	FY2021	FY2021
(2021 CDA Stats Napa-26.17% / Solano-73.8	Services	Sup Svc	Ombuds	Hm Del Meal	Fam Care	Total
Total Funding (\$)	Service Area	SS\$+/(-)	OM\$+/(-)	HM\$+/(-)	FC\$+/(-)	Ttl\$+/(-)
Total \$ Napa	Nара \$	\$ 110,577	\$ 10,303			\$ 310,097
Total \$ Solano	Solano \$	\$ 687,757	\$ 25,121			\$ 870,878
Total Funding	Napa/Solano		\$ 35,424			\$1,180,975
Total Funding Check		\$ -	\$ -	\$ -	\$ -	\$ -
NSAAA FY2021 Dir Svc CARES Funding Distro	Direct	FY2021	FY2021	FY2021	FY2021	FY2021
(2021 CDA Stats Napa-26.17% / Solano-73.8	Services	Sup Svc	Ombuds	Hm Del Meal	Fam Care	Total
Total Funding (%)	Service Area	SS\$+/(-)	OM\$+/(-)	HM\$+/(-)	FC\$+/(-)	Ttl\$+/(-)
Total % Napa	Nара %	13.85%	29.08%	~~~~~~~~~~~~~~~~~~~~~~~~~~~~~~~~~~~~~~~	40.64%	
Total % Solano	Solano %	86.15%	,		 	<i></i>
Total % Check	Napa/Solano			1	š	100.00%

NSAAA Vendor Funding Levels	Compared FY	1819 ·	thru FY202	1 as	of:	EO	M Apr 21
NSAAA Actual & Proj (2021) Funding Da		FY18:		FY1		FY2	2021
(2021 CDA Stats at Napa-26.17% / Solan	o-73.83%)	Total		Tot	al	Tot	tal
Provider (FY20/21)	Service Area	1819 ⁻	TL	192	OTL	202	21TL
Nor CA Nor NV Alzheimer's Assn	Solano	\$	23,400	\$	24,732	\$	30,000
Bay Area Legal Aid	Napa	\$	31,529	\$	50,000	\$	50,000
Collabria Care	Napa	\$	164,321	\$	215,000	\$	238,588
Community Action of Napa Valley	Napa	\$	213,090	\$	470,084	\$	672,668
Faith in Action-Napa	Napa	\$	6,054	\$	3,976	\$	-
Faith in Action-Solano	Solano	\$	82,514	\$	121,024	\$	70,000
Choice in Aging	Solano	\$	91,529	\$	50,000	\$	-
Legal Services of Nor California	Solano	\$	47,346	\$	60,000	\$	70,000
Meals on Wheels - IIIC	Solano	\$	586,316	\$	1,256,104	\$1	,403,412
Meals on Wheels - IIIB Sup Svc	Solano	\$	-	\$	-	\$	85,000
Meals on Wheels - IIIB Hm Mods	Solano	\$	-	\$	71,000	\$	95,518
Molly's Angels	Napa	\$	44,417	\$	75,000	\$	129,004
Molly's Angels Ombuds Napa	Napa	\$	-	\$	-	\$	185,442
PSA4 (Gtr Sac) Ombudsman Napa	Napa	\$	77,285	\$	172,331	\$	-
Northcoast Oppor - Redwood Care	Solano	\$	56,000	\$	127,764	\$	176,543
Ombuds Svcs of CC and Solano	Solano	\$	87,616	\$	241,136	\$	282,809
Ombuds Svcs of CC and Solano	Solano	\$	-	\$	-	\$	95,000
Solano Transportation Authority	Solano	\$	75,000	\$	50,000	\$	-
Solano Pride Center	Solano	\$	-	\$	48,409	\$	68,479
Innovative Health Sol-Napa	Napa	\$	-	\$	8,655	\$	16,269
Innovative Health Sol-Solano	Solano	\$	-	\$	23,993	\$	317,078
Share the Care Home Mods	Napa	\$	-	\$	15,000	\$	33,857
Stella Wu-Chu-Napa	Napa	\$	2,651	\$	7,953	\$	7,851
Stella Wu-Chu-Solano	Solano	\$	7,349	\$	22,047	\$	22,149
FRC - Napa	Napa	\$	-	\$	-	\$	50,000
FRC - Solano	Solano	\$	-	\$		\$	421,377
Diane Kaljian	Napa	\$	-	\$	-	\$	-
Diane Kaljian	Solano	\$	-	\$	-	\$	7,500
Food Bank	Napa	\$	-	\$	-	\$	-
Food Bank	Solano	\$	-	\$	-	\$	67,045
NSAAA Dir Sup Svc Napa	Napa	\$	-	\$	-	\$	-
NSAAA Dir Sup Svc Solano	Solano	\$	_	\$	-	\$	120,000
NSAAA Actual & Proj (2021) Funding Da	/	FY18:	19	FY1	920	 -	2021
Total Funding		\$	1,596,417	\$	3,114,208	\$4	1,715,589

Napa/Solano Area Agency on Aging Vendor Funding Levels By Fiscal Year

NSAAA Vendor Funding Levels Compared FY1819 thru FY2021 as of: EOM Apr 2							
NSAAA Actual & Proj (2021) Funding Data by FY (2021 CDA Stats at Napa-26.17% / Solano-73.83%)		FY1819 Total		FY1920 Total		FY2021	
						Total	
Total Funding (\$)	Service Area	1819TL		1920TL		2021TL	
Total \$ Napa	Napa \$	\$	539,347	\$	1,017,999	\$1,383	3,679
Total \$ Solano	Solano \$	\$	1,057,070	\$	2,096,209	\$3,332	l,910
Total Funding		\$	1,596,417	\$	3,114,208	\$4,71	5,589
Total Funding Check		\$	-	\$	-	\$	-
NSAAA Vendor Funding Levels	Compared FY	1819	thru FY202	1 as	of:	EOM A	pr 21
NSAAA Vendor Funding Levels NSAAA Actual & Proj (2021) Funding Da	<u> </u>	1819 FY181		1 as (FY19		EOM A	•
	nta by FY		19		20		•
NSAAA Actual & Proj (2021) Funding Da	nta by FY	FY181 Total	19	FY19	20 I	FY2021	
NSAAA Actual & Proj (2021) Funding Da (2021 CDA Stats at Napa-26.17% / Solan	nta by FY no-73.83%)	FY181 Total	19	FY19 Tota 1920	20 I	FY2021 Total 2021TL	
NSAAA Actual & Proj (2021) Funding Da (2021 CDA Stats at Napa-26.17% / Solan Total Funding (%)*	nta by FY no-73.83%) Service Area	FY181 Total	19 TL	FY19 Tota 1920	20 TL	FY2021 Total 2021TL	9.34%
NSAAA Actual & Proj (2021) Funding Da (2021 CDA Stats at Napa-26.17% / Solan Total Funding (%)* Total % Napa*	nta by FY no-73.83%) Service Area Napa %	FY181 Total	19 TL 33.78%	FY19 Tota 1920	20 I OTL 32.69%	FY2021 Total 2021TL 2	
NSAAA Actual & Proj (2021) Funding Da (2021 CDA Stats at Napa-26.17% / Solan Total Funding (%)* Total % Napa* Total % Solano*	nta by FY no-73.83%) Service Area Napa %	FY181 Total	TL 33.78% 66.22%	FY19 Tota 1920	20 II OTL 32.69% 67.31%	FY2021 Total 2021TL 2	9.34% 0.66%



Questions? Thank you!