

# NS/AAA Fiscal Presentation

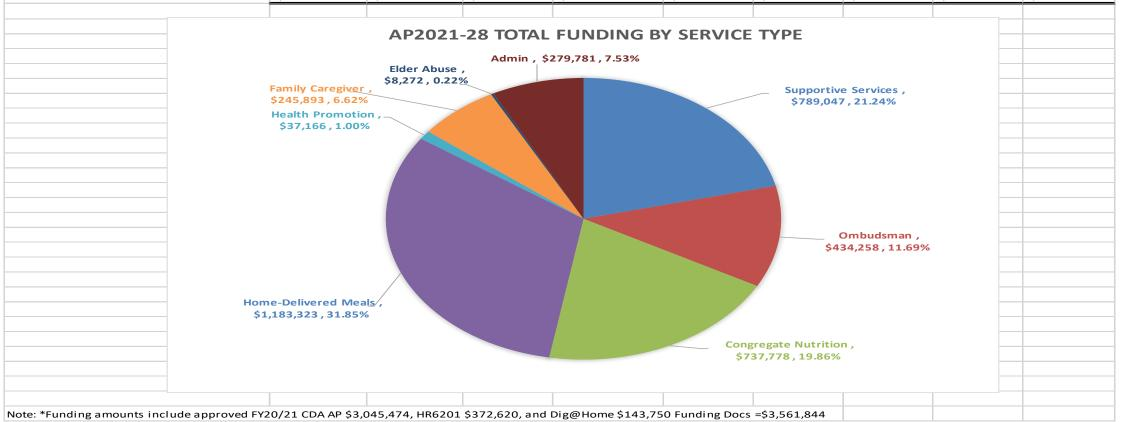
For Month Ending May 31, 2021

NS AAA Fiscal Team

PLANNING AND SERVICE AREA (PSA) 28				
NAPA/SOLANO AREA AGENCY ON AGING				
FISCAL REPORT AS OF: May 31, 2021				

#### PART I: FY20/21 AP, HR6201 Families First Coronovirus Response Act & CDA Dignity at Home Funding Disribution - PSA 28

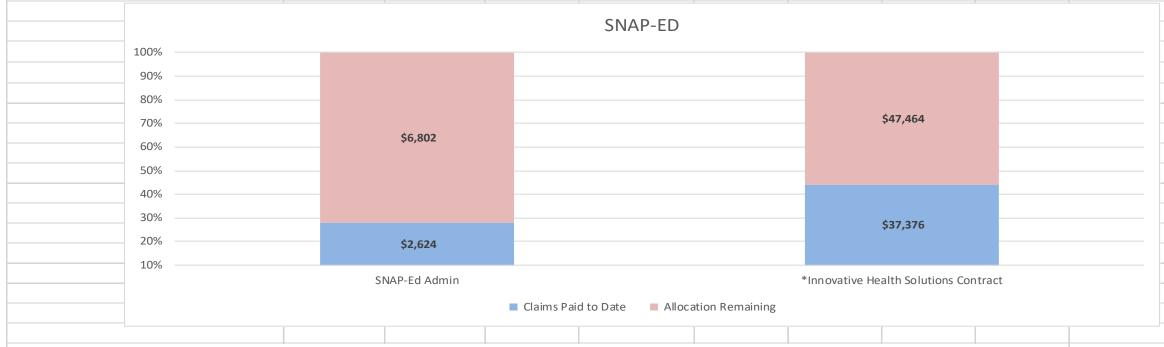
A. TOTAL FEDERAL & STATE FUNDING (Fu	A. TOTAL FEDERAL & STATE FUNDING (Funding Level and Allocation Status)							As of:	Ma	ay 31, 2021						
	Su	ıpportive			Cc	ongregate		Home-		Health		Family				
	S	Services	On	nbudsman	N	lutrition	Del	ivered Meals	Pr	omotion	С	aregiver	Eld€	er Abuse	Admin	Total
Updated Baseline (Inc. Transfers)	\$	789,047	\$	434,258	\$	737,778	\$	1,183,323	\$	37,166	\$	245,893	\$	8,272	\$ 279,781	\$ 3,715,518
One Time Only (OTO)	\$	-	\$	-	\$	-	\$	-	\$	-	\$	-	\$	-	\$ -	\$ -
*Total Funding - AP2021-28	\$	789,047	\$	434,258	\$	737,778	\$	1,183,323	\$	37,166	\$	245,893	\$	8,272	\$ 279,781	\$ 3,715,518
Allocated Funds	\$	789,047	\$	434,258	\$	737,778	\$	1,183,323	\$	37,166	\$	245,893	\$	8,272	\$ 279,781	\$ 3,715,518
Unallocated Funds	\$	-	\$	-	\$	-	\$	-	\$	-	\$	-	\$	-	\$ -	\$ -



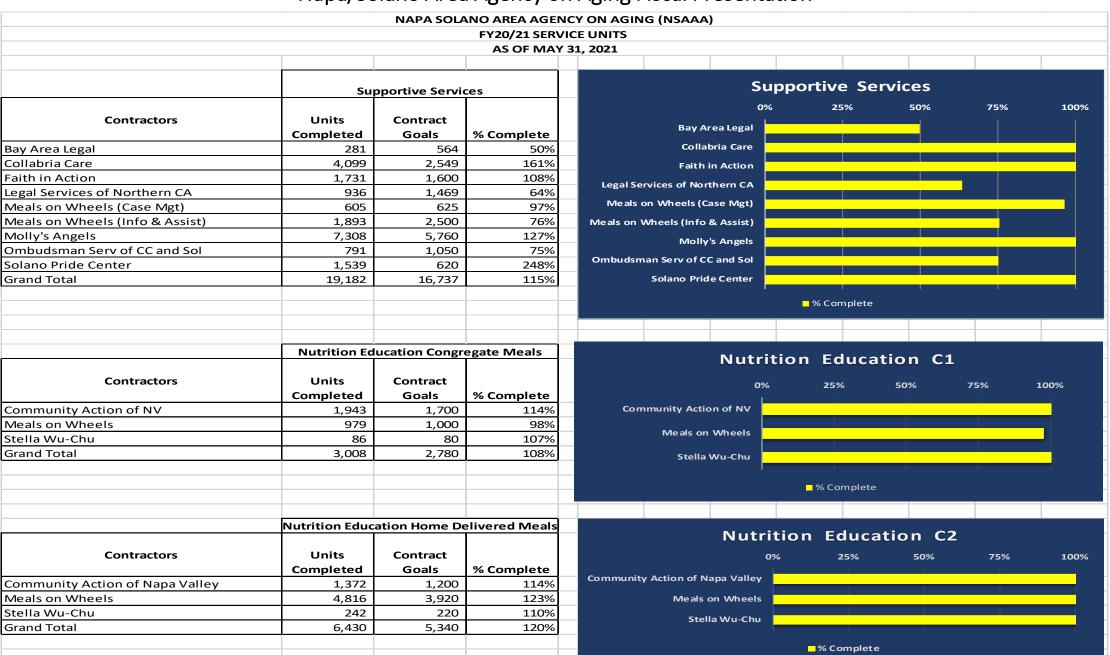
B. CONTRACT FUNDING ALLOCATIONS BY	' SERVIC	CE AREA				As of:	Ma	ay 31, 2021									
Service Area		oortive vices	Ombudsman		ongregate Nutrition	Home- Delivered Meals		Health omotion		Family aregiver	Elder	· Abuse		Admin		Total	% to Total
Napa	\$ 2	213,704	\$ 177,170	\$	191,022	\$ 296,667	\$	-	\$	64,350	\$	8,272	\$	-	\$	951,185	25.60
Solano	Ĺ	531,042	257,088		538,905	864,507		-		181,543		-		-	\$	2,373,085	63.87
Both		44,301	-		7,851	22,149		37,166		-		-		279,781	\$	391,248	10.53
Total	\$ 7	789,047	\$ 434,258	\$	737,778	\$ 1,183,323	\$	37,166	\$	245,893	\$	8,272	\$	279,781	\$	3,715,518	100.00
	Contracts Serving Napa or Solano				Contracts Serving Both Counties **												
Service Area		ount	%		Amount	%		Total		%							
Napa		951,185	28.61%	_	77,390		_	1,028,575		27.68%						FUNDING	
Solano	**********	373,085	71.39%		313,858			2,686,943		72.32%				PERSER	VI	CE AREA	
Total		324,270	100.00%	_		100.00%				100.00%							
**Percentage of allocations based on pro of Aging (2020 Data)			oopulation ser	ved	in each Co	unty as Provided I	by Ca	alifornia D	рера	rtment						Napa, \$1,0	
		untv	Population		%											28%	
		unty	Population 38.005		% 26.17%	P	OPL	JLATION							ı		
	Napa	,	38,005		26.17%	P	POPL	JLATION									
		,	•			P	POPL										
	Napa Solano	,	38,005 107,199		26.17% 73.83%	So	POPU Iano 4%	Napa 26%				Sol	ano,	\$2,686,943 72%			

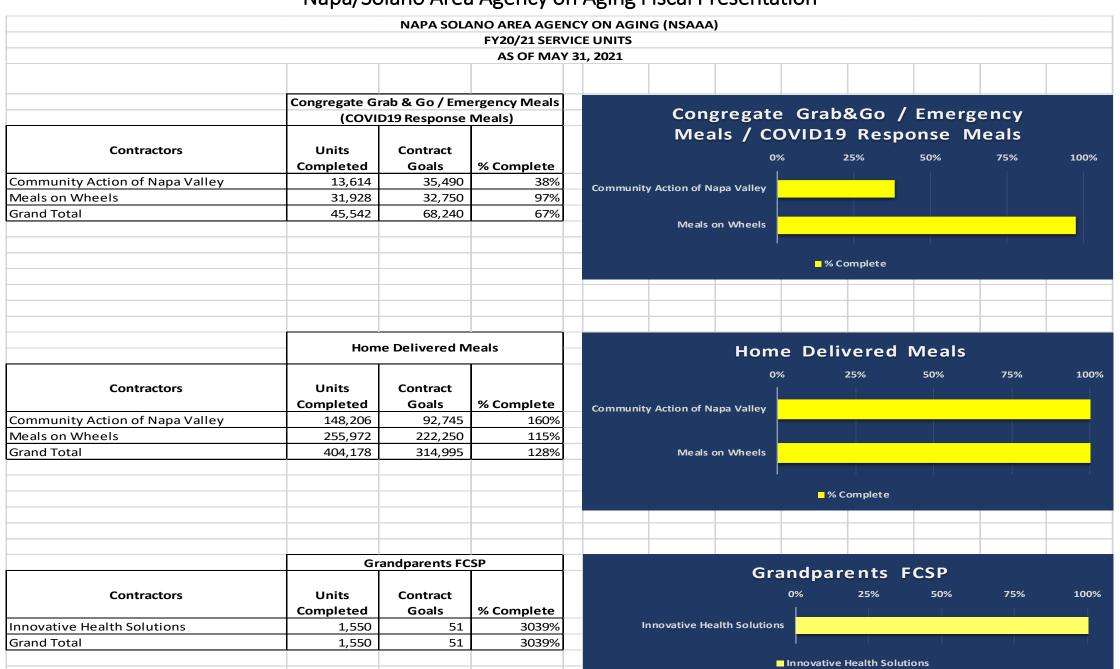
Contracts Detail				Home-									
		Supportive	Congregate [	Delivered	Disease	Family							
Provider	Service Area   Contract Status	s Services Ombudsman	Nutrition	Meals	Prevention	Caregiver	Elder Abuse	Administration	n *Tota	al Budget	Claims Paid	Bal Remaining	Details of Services
Northern CA & Northern NV Alzheimer's				_		_							
Association	Solano Executed	\$ - \$ -	\$ - \$	-	\$ -	\$ 30,000	\$ -	\$ -	\$	30,000 \$	\$ 30,000	\$ -	Family Caregiver
Bay Area Legal Aid	Napa Executed	\$ 21,963 \$ -	\$ - \$	-	\$ -	\$ -	\$ -	\$ -	\$	21,963 \$	\$ 20,148	\$ 1,815	Supportive Services: Legal Services
Collabria Care IIIB	Napa Executed	\$ 58,568 \$ -	\$ - \$	-	\$ -	\$ -	\$ -	\$ -	\$	58,568 \$	\$ 38,756	\$ 19,812	Supportive Services: Info and Assist, Outreach, Registry, Case Mgmt
Community Action of Napa Valley IIIC	Napa Executed	\$ - \$ -	\$ 191,022 \$	296,667	\$ -	\$ -	\$ -	\$ -	\$	487,689 \$	\$ 327,358	\$ 160,331	Congregate Meals, Home Delivered Meals and Nutrition Education
Faith in Action	Solano Executed	\$ 70,000							\$	70,000 \$	\$ 57,218	\$ 12,782	Transportation
Legal Services of Northern California	Solano Executed	\$ 70,000 \$ -	\$ - \$	-	\$ -	\$ -	\$ -	\$ -	\$	70,000 \$	\$ 41,776	\$ 28,224	Supportive Services: Legal Services
Meals on Wheels Solano County IIIC	Solano Executed	\$ - \$ -	\$ 538,905 \$	864,507	\$ -	\$ -	\$ -	\$ -	\$ :	1,403,412 \$	\$ 1,258,491	\$ 144,921	Congregate Meals, Home Delivered Meals, and Nutrition Education
Molly's Angels IIIB	Napa Executed	\$ 99,316 \$ -	\$ - \$	-	\$ -	\$ -	\$ -	\$ -	\$	99,316 \$	\$ 83,285	\$ 16,031	Supportive Services: Transportation and Telephone Reassurance
Northcoast Opportunities - DBA Redwood													
Care Givers	Solano Executed	\$ - \$ -	\$ - \$	-	\$ -	\$ 126,543	\$ -	\$ -	\$	126,543 \$	\$ 107,012	\$ 19,531	Family Caregiver
Ombuds Services of Contra Costa and													
Solano	Solano Executed	\$ - \$ 257,088	\$ - \$	-	\$ -	\$ -	\$ -	\$ -	\$	257,088 \$	\$ 201,737	\$ 55,351	Ombudsman Services and Elderly Abuse Prevention
Molly's Angels Ombudsman Napa	Napa Executed	\$ - \$ 177,170	\$ - \$	-	\$ -	\$ -	\$ 8,272	\$ -	\$	185,442 \$	\$ 122,205	\$ 63,237	Ombudsman Services and Elder Abuse Prevention
Solano Pride Center IIIB	Solano Executed	\$ 68,479 \$ -	\$ - \$	-	\$ -	\$ -	\$ -	\$ -	\$	68,479 \$	\$ 48,402	\$ 20,077	Peer Counseling, Case Management, Telephone Reassurance
Innovative Health Solutions IIID	Both Executed	\$ - \$ -	\$ - \$	-	\$ 37,166	\$ -	\$ -	\$ -	\$	37,166 \$	\$ 16,141	\$ 21,025	Health Promotion: Fall Prevention
Share the Care Home Mods GFIIIB	Napa Executed	\$ 33,857 \$ -	\$ - \$	-	\$ -	\$ -	\$ -	\$ -	\$	33,857 \$	\$ 32,130	\$ 1,727	Supportive Services: Home Mods-Fall Prevention
Meals on Wheels Home Mods GFIIIB	Solano Executed	\$ 95,518 \$ -	\$ - \$	-	\$ -	\$ -	\$ -	\$ -	\$	95,518 \$	\$ 75,933	\$ 19,585	Supportive Services: Home Mods-Fall Prevention
Ombuds Services of Contra Costa and													
Solano IIIB	Solano Executed	\$ 75,000 \$ -	\$ - \$	-	\$ -	\$ -	\$ -	\$ -	\$	75,000 \$	\$ 56,059	\$ 18,941	Supportive Services: Info and Assist, Outreach, Tel Reassure
Meals on Wheels IIIB	Solano Executed	\$ 85,000 \$ -	\$ - \$	-	\$ -	\$ -	\$ -	\$ -	\$	85,000 \$	\$ 76,052	\$ 8,948	Supportive Services: Info and Assist, Outreach, Tel Reassure, Case Mgmt
Stella Wu-Chu IIIC	Both Executed	\$ - \$ -	\$ 7,851 \$	22,149	\$ -	\$ -	\$ -	\$ -	\$	30,000 \$	\$ 28,750	\$ 1,250	Senior Nutrition Program Guidance, Inspection and Education
Collabria Care IIIE	Napa Executed	\$ - \$ -	\$ - \$	-	\$ -	\$ 64,350	\$ -	\$ -	\$	64,350 \$	\$ 15,936	\$ 48,414	Caregiver: Info Services, Access Assistance, Support Services, Respite Care
Innovative Health Solutions IIIE	Solano Executed	\$ - \$ -	\$ - \$	-	\$ -	\$ 25,000	\$ -	\$ -	\$	25,000 \$	\$ 17,081	\$ 7,919	Family Caregiver
Family Readiness Ctr IIIB	Both Executed	\$ 36,801 \$ -	\$ - \$	-	\$ -	\$ -	\$ -	\$ -	\$	36,801 \$	\$ -	\$ 36,801	Supportive Services: Cash Aid/Material Assistance
D Kaljian PDC IIIB	Both Executed	\$ 7,500 \$ -	\$ - \$	-	\$ -	\$ -	\$ -	\$ -	\$	7,500 \$	\$ 6,250	\$ 1,250	Supportive Services: Public Information & PDC
Food Bank IIIB	Solano Executed	\$ 67,045 \$ -	\$ - \$	-	\$ -	\$ -	\$ -	\$ -	\$	67,045 \$	\$ 22,510	\$ 44,535	Supportive Services: Cash Aid/Material Assistance
Napa / Solano Area Agency on Aging	Both Executed	\$ - \$ -	\$ - \$	· -	\$ -	\$	\$ -	\$ 279,781	. \$	279,781 \$	\$ 276,215	\$ 3,566	Administration, Program Development & Coordination (PDC)
Total		\$ 789,047 \$ 434,258	\$ 737,778 \$	5 1,183,323	\$ 37,166	\$ 245,893	\$ 8,272	\$ 279,781	. \$ :	3,715,518 \$	\$ 2,959,445	\$ 756,073	
Pending Status:													
(1) Awaiting contractor's signature													
(2) Awaiting scope of work and budget do	cuments												
(3) Request for Proposal (RFP)													
Note: *Funding amounts include approved	d FY20/21 CDA AP \$3,045,474, H	1R6201 \$372,620, and Dig@Hc	me \$143,750 Fun	nding Docs =	\$3,561,844								
		-											

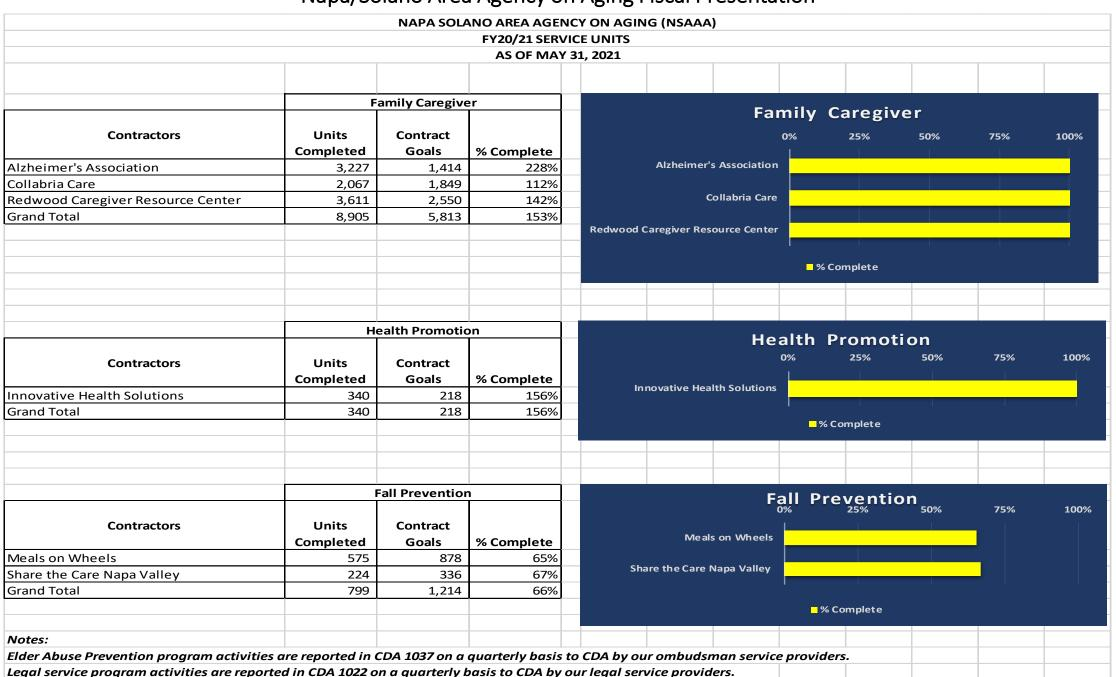
TOTAL FEDERAL & STATE FUNDING (Fund	ims Paid)			As of:	May 31, 2021							
CalFresh/SNAP-Ed	Tota	al Funding	,	Allocated Funds		allocated Funds	Cla	aims Paid to Date	llocation emaining			
SNAP-Ed Admin	\$	9,426	\$	9,426	\$	-	\$	2,624	\$ 6,802			
*Innovative Health Solutions Contract	\$	84,840	\$	84,840	\$	-	\$	37,376	\$ 47,464			
Total Funding	\$	94,266	\$	94,266	\$	-	\$	40,000	\$ 54,266			
				_		_						



<sup>\*</sup>The contractor "Innovative Health Solutions" will coordinate and provide Tai Chi for Arthritis and Health Promotion program training, Bingocize excercise and movement for seniors, and senior nutrition instruction to promote healthy food and drink choices, and coordinate with our SNAP-Ed partners to increase access & resources for evidence-based physical, and nutritional activities for seniors.







FY 20/21 CARES Act HR748 Funding Dis						
HR748 CARES Act Funding Consists of:				<u> </u>		\$ 1,180,975
NSAAA FY2021 HR748 CARES Act \$ Distro	Direct	FY2021	FY2021	FY2021	FY2021	FY2021
(20/21 CDA Stats Napa-26.17%/Sol-73.83%)		Sup Svc	Ombuds	Hm Del Meal		Total
Provider (FY20/21)	Service Area	,	OM\$+/(-)	HM\$+/(-)	FC\$+/(-)	TtI\$+/(-)
Nor CA Nor NV Alzheimer's Assn	Solano	\$ -	\$ -	\$ -	\$ -	\$ -
Bay Area Legal Aid	Napa	\$ -	\$ -	<u> </u>	\$ -	\$ -
Collabria Care	Napa	\$ 10,000	\$ -	\$ -	\$ 34,238	\$ 44,238
Community Action of Napa Valley	Napa	\$ 30,000	\$ -	\$ 154,979	\$ -	\$ 184,979
Faith in Action-Solano	Solano	\$ -	\$ -	\$ -	\$ -	\$ -
Legal Services of Nor California	Solano	\$ -	\$ -	\$ -	\$ -	\$ -
Meals on Wheels Solano County	Solano	\$ -	\$ -	\$ -	\$ -	\$ -
Molly's Angels	Napa	\$ 20,577	\$ -	\$ -	\$ -	\$ 20,577
Northcoast Oppor - Redwood Care	Solano	\$ -	\$ -	\$ -	\$ 50,000	\$ 50,000
Ombuds Svcs of CC and Solano	Solano	\$ 20,000	\$ 25,121	\$ -	\$ -	\$ 45,121
Molly's Angels Ombuds Napa	Napa	\$ -	\$ 10,303	\$ -	\$ -	\$ 10,303
Solano Pride Center	Solano	\$ -	\$ -	\$ -	\$ -	\$ -
Innovative Health Sol-Napa	Napa	\$ -	\$ -	\$ -	\$ -	\$ -
Innovative Health Sol-Solano	Solano	\$ 163,181	\$ -	\$ 108,000	\$ -	\$ 271,181
Share the Care Home Mods	Napa	\$ -	\$ -	\$ -	\$ -	\$ -
Meals on Wheels Home Mods	Solano	\$ -	\$ -	\$ -	\$ -	\$ -
Stella Wu-Chu-Napa	Napa	\$ -	\$ -	\$ -	\$ -	\$ -
Stella Wu-Chu-Solano	Solano	\$ -	\$ -	\$ -	\$ -	\$ -
FRC - Cash/Material Aid	Napa	\$ 50,000	\$ -	\$ -	\$ -	\$ 50,000
FRC - Cash/Material Aid	Solano	\$ 384,576	\$ -	\$ -	\$ -	\$ 384,576
SC Direct Services - Napa	Napa	\$ -	\$ -	\$ -	\$ -	\$ -
SC Direct Services - Solano	Solano	\$ 120,000	\$ -	\$ -	\$ -	\$ 120,000
Undistributed - Napa	Napa	\$ -	\$ -	\$ -	\$ -	\$ -
Undistributed - Solano	Solano	\$ -	\$ -	\$ -	\$ -	\$ -
Total Direct Service Funding	Napa/Solano		\$ 35,424	\$ 262,979	\$ 84,238	\$1,180,975
rotal Birect Service Fallang	Napa, Solario	7 730,334	, , ,,,,,,,,,,,,,,,,,,,,,,,,,,,,,,,,,,,	7 202,373	1 7 0-7,230	7 1,100,575
NSAAA FY2021 Dir Svc CARES Funding Distro	Direct	FY2021	FY2021	FY2021	FY2021	FY2021
(2021 CDA Stats Napa-26.17% / Solano-73.8	Services	Sup Svc	Ombuds	Hm Del Meal	Fam Care	Total
Total Funding (\$)	Service Area	SS\$+/(-)	OM\$+/(-)	HM\$+/(-)	FC\$+/(-)	Ttl\$+/(-)
Total \$ Napa	Nара \$	\$ 110,577	\$ 10,303			\$ 310,097
Total \$ Solano	Solano \$	\$ 687,757	\$ 25,121			\$ 870,878
Total Funding	Napa/Solano		\$ 35,424			\$1,180,975
Total Funding Check		\$ -	\$ -	\$ -	\$ -	\$ -
NSAAA FY2021 Dir Svc CARES Funding Distro	Direct	FY2021	FY2021	FY2021	FY2021	FY2021
(2021 CDA Stats Napa-26.17% / Solano-73.8	Services	Sup Svc	Ombuds	Hm Del Meal	Fam Care	Total
Total Funding (%)	Service Area	SS\$+/(-)	OM\$+/(-)	HM\$+/(-)	FC\$+/(-)	Ttl\$+/(-)
Total % Napa	Nара %	13.85%	29.08%		40.64%	
Total % Solano	Solano %	86.15%	<del>,</del>		<del> </del>	<del> </del>
Total % Check	Napa/Solano			<del>1</del>	<u> </u>	<del> </del>

NSAAA Vendor Funding Levels	Compared FY	1819	thru FY202	1 as	of:	EO	M May 21
NSAAA Actual & Proj (2021) Funding Da	ita by FY	FY18	19	FY1	920	FY2	2021
(2021 CDA Stats at Napa-26.17% / Solar	io-73.83%)	Tota	ı	Tot	al	Tot	tal
Provider (FY20/21)	Service Area	1819	TL	192	OTL	202	21TL
Nor CA Nor NV Alzheimer's Assn	Solano	\$	23,400	\$	24,732	\$	30,000
Bay Area Legal Aid	Napa	\$	31,529	\$	50,000	\$	50,000
Collabria Care	Napa	\$	164,321	\$	215,000	\$	238,588
Community Action of Napa Valley	Napa	\$	213,090	\$	470,084	\$	672,668
Faith in Action-Napa	Napa	\$	6,054	\$ \$	3,976	\$ \$	-
Faith in Action-Solano	Solano	\$	82,514	\$	121,024	\$	70,000
Choice in Aging	Solano	\$	91,529	\$	50,000	\$	-
Legal Services of Nor California	Solano	\$	47,346	\$	60,000	\$	70,000
Meals on Wheels - IIIC	Solano	\$	586,316	\$	1,256,104	\$1	L,403,412
Meals on Wheels - IIIB Sup Svc	Solano	\$	-	\$	-	\$	85,000
Meals on Wheels - IIIB Hm Mods	Solano	\$	-	\$	71,000	\$	95,518
Molly's Angels	Napa	\$	44,417	\$	75,000	\$	129,004
Molly's Angels Ombuds Napa	Napa	\$	-	\$	-	\$	185,442
PSA4 (Gtr Sac) Ombudsman Napa	Napa	\$	77,285	\$	172,331	\$	-
Northcoast Oppor - Redwood Care	Solano	\$	56,000	\$	127,764	\$	176,543
Ombuds Svcs of CC and Solano	Solano	\$	87,616	\$	241,136	\$	282,809
Ombuds Svcs of CC and Solano	Solano	\$	-	\$	-	\$	95,000
Solano Transportation Authority	Solano	\$	75,000	\$	50,000	\$	-
Solano Pride Center	Solano	\$	<u>-</u>	\$	48,409	\$	68,479
Innovative Health Sol-Napa	Napa	\$	_	\$	8,655	\$	16,269
Innovative Health Sol-Solano	Solano	\$	<u>-</u>	\$	23,993	\$	317,078
Share the Care Home Mods	Napa	\$	_	\$	15,000	\$	33,857
Stella Wu-Chu-Napa	Napa	\$	2,651	\$	7,953	\$	7,851
Stella Wu-Chu-Solano	Solano	\$	7,349	\$	22,047	\$	22,149
FRC - Napa	Napa	\$	-	\$	-	\$	50,000
FRC - Solano	Solano	\$	-	\$	-	\$	421,377
Diane Kaljian	Napa	\$	-	\$	-	\$	-
Diane Kaljian	Solano	\$	-	\$	-	\$	7,500
Food Bank	Napa	\$	-	\$	-	\$	-
Food Bank	Solano	\$	-	\$	-	\$	67,045
NSAAA Dir Sup Svc Napa	Napa	\$		\$	-	\$	-
NSAAA Dir Sup Svc Solano	Solano	\$		\$		\$	120,000
NSAAA Actual & Proj (2021) Funding Da	J	FY18	19		920	<del></del>	2021
Total Funding	<u> </u>	\$	1,596,417	\$	3,114,208	<b></b>	1,715,589
		T	,,	<u> </u>	-,,	Ť	,,_
		1				i	

## Napa/Solano Area Agency on Aging Vendor Funding Levels By Fiscal Year

NSAAA Vendor Fun	ding Levels Compared F	/1819	thru FY202	1 as o	f:	EOM M	lay 2
NSAAA Actual & Proj (2021)	Funding Data by FY	FY18	819	FY19	20	FY2021	
(2021 CDA Stats at Napa-26.1	7% / Solano-73.83%)	Tota	al	Total	l	Total	
Total Funding (\$)	Service Area	181	9TL	1920	TL	2021TL	
Total \$ Napa	Napa \$	\$	539,347	\$	1,017,999	\$1,383	3,679
Total \$ Solano	Solano \$	\$	1,057,070	\$	2,096,209	\$3,331	,910
Total Funding		\$	1,596,417	\$	3,114,208	\$4,715	5,589
Total Funding Check		\$	-	\$	-	\$	-
NSAAA Vendor Fun	ding Levels Compared F	/1819	thru FY202	1 as o	f:	EOM M	lay 21
NSAAA Actual & Proj (2021)	Funding Data by FY	FY18	819	FY19	20	FY2021	
(2021 CDA Stats at Napa-26.1	.7% / Solano-73.83%)	Tota	al	Tota		Total	
Total Funding (%)*	Service Area	181	9TL	1920	TL	2021TL	
Total % Napa*	Napa %		33.78%		32.69%	29	9.34%
Total % Solano*	Solano %		66.22%		67.31%	7(	0.66%
Total % Check			100.00%		100.00%	100	0.00%
				*******		*****	
*% Deviations from CDA Stats	are a Result of Ombuds O		and Napa A	ugme	ntation		



# Questions? Thank you!