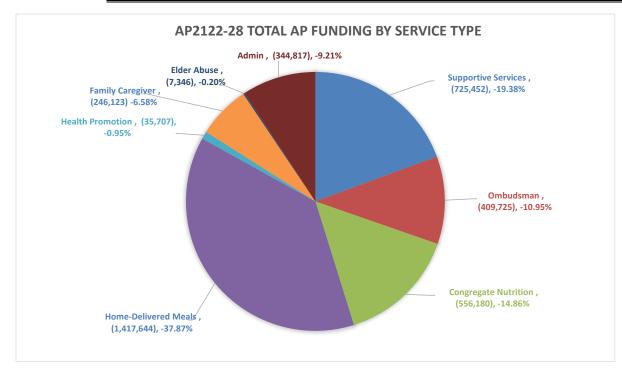
PLANNING AND SERVICE AREA (PSA) 28 NAPA/SOLANO AREA AGENCY ON AGING FY22-23 FISCAL REPORT AS OF JULY 31, 2022

PART I: FY22/23 AP Funding Disribution - PSA 28

A. TOTAL FEDERAL & STATE FUNDING (Funding Level and Allocation Status)

Updated Baseline (Inc. Adj/Trans) One Time Only (OTO) Total Funding - AP2223-28 Less: Allocated Funds Unallocated Funds

S	upportive			C	Congregate		Home-		Health		Family					
	Services	Or	mbudsman		Nutrition	Del	ivered Meals	Pr	omotion	C	Caregiver	Eld	ler Abuse	Admin	Т	otal
\$	725,452	\$	409,725	\$	556,180	\$	1,417,649	\$	35,707	\$	246,123	\$	7,346	\$ 344,817	\$ 3,7	742,999
\$	-	\$	-	\$	-	\$	-	\$	-	\$	-	\$	-	\$ -	\$	-
\$	725,452	\$	409,725	\$	556,180	\$	1,417,649	\$	35,707	\$	246,123	\$	7,346	\$ 344,817	\$ 3,7	742,999
	(725,452)		(409,725)		(556,180)		(1,417,644)		(35,707)		(246,123)		(7,346)	(344,817)	(3,7	742,994)
\$	-	\$	-	\$	-	\$	5	\$	-	\$	-	\$	-	\$ -	\$	5



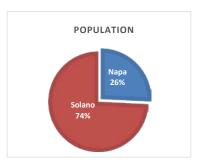
B. CONTRACT FUNDING ALLOCATIONS BY SERVICE AREA

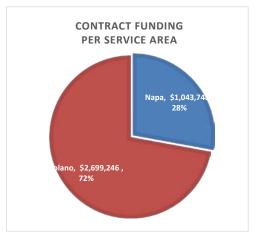
	S	Supportive			C	Congregate		Home-		Health		Family					
Service Area		Services	Or	nbudsman		Nutrition	Del	ivered Meals	Pr	omotion	C	aregiver	Elde	er Abuse	Admin	Total	% to Total
Napa	\$	148,525	\$	162,290	\$	141,045	\$	358,720	\$	-	\$	63,475	\$	7,346	\$ -	\$ 881,401	23.55%
Solano		363,955		247,435		405,851		1,032,208		-		182,648		-	-	\$ 2,232,097	59.63%
Both		212,972		-		9,284		26,716		35,707		-		-	344,817	\$ 629,496	16.82%
Total	\$	725,452	\$	409,725	\$	556,180	\$	1,417,644	\$	35,707	\$	246,123	\$	7,346	\$ 344,817	\$ 3,742,994	100.00%

	Contracts	Serving		Contracts	Serving		
	Napa or S	olano		Both Cour	nties **		
Service Area	Amount	%		Amount	%	Total	%
Napa	\$ 881,401	28.3	1%	\$ 162,347	25.79%	\$ 1,043,748	27.89%
Solano	2,232,097	71.6	9%	467,149	74.21%	\$ 2,699,246	72.11%
Total	\$ 3,113,498	100.0)%	\$ 629,496	100.00%	\$ 3,742,994	100.00%

County	Population	%
Napa	39,362	25.79%
Solano	113,277	74.21%
Total	152,639	100.00%

^{**}Percentage of allocation are based on prorated share of population served in each County as Provided by California Department of Aging (2022 Statistical Data)





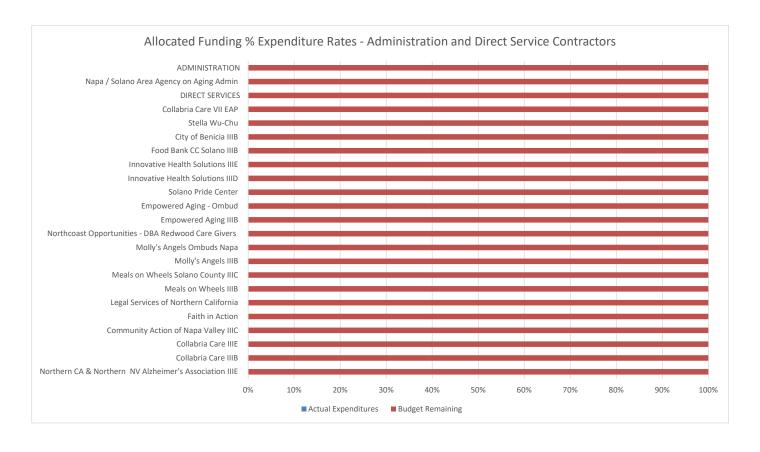
C. CONTRACT STATUS AND ACTUAL EXPENDITURES

			Total Budget		Budget	
Provider	Service Area	Status	Allocation	Claims Paid	Remaining	Services
Northern CA & Northern NV Alzheimer's	Solano	Pending	30,305	-	30,305	Caregiver: Info Services, Access Assistance, Support Services
Association IIIE						
Collabria Care IIIB	Napa	Executed	61,024	-	61,024	Supportive Services: Info and Assist, Outreach, Registry, Case Mgmt
Collabria Care IIIE	Napa	Executed	63,475	-	63,475	Family Caregiver
Community Action of Napa Valley IIIC	Napa	Executed	499,765	-	499,765	Congregate Meals, Home Delivered Meals, and Nutrition Education
Faith in Action	Solano	Executed	61,182	=	61,182	Transportation
Legal Services of Northern California	Both	Executed	128,297	-	128,297	Legal Services
Meals on Wheels IIIB	Solano	Executed	91,773	-	91,773	Info and Assist, Case Management
Meals on Wheels Solano County IIIC	Solano	Executed	1,438,059	-	1,438,059	Congregate Meals, Home Delivered Meals, and Nutrition Education
Molly's Angels IIIB	Napa	Executed	87,501	-	87,501	Supportive Services: Transportation and Telephone Reassurance
Molly's Angels Ombuds Napa	Napa	Executed	162,290	-	162,290	Ombudsman Services
Northcoast Opportunities - DBA Redwood	Solano	Executed	127,058	-	127,058	Caregiver: Support Services, Respite Care
Empowered Aging IIIB	Solano	Executed	81,773	-	81,773	Supportive Services: Tel Reassurrance, Visiting
Empowered Aging - Ombud	Solano	Executed	247,435	-	247,435	Ombudsman Services
Solano Pride Center	Solano	Executed	78,794	=	78,794	Supportive Services: Telephone Reassurance, Case Management, Peer Counsel
Innovative Health Solutions IIID	Both	Executed	35,707	-	35,707	Disease prevention and Health Promotion
Innovative Health Solutions IIIE	Solano	Executed	25,285	=	25,285	Family Caregiver
Food Bank CC Solano IIIB	Solano	Executed	50,433	-	50,433	Supportive Services: Cash Aid/Material Assistance
City of Benicia IIIB	Both	Executed	84,675	-	84,675	Supportive Services: Cash Aid/Material Assistance
Stella Wu-Chu	Both	Executed	36,000	-	36,000	Senior Nutrition Program Guidance, Inspection and Education
Collabria Care VII EAP	Napa	Executed	7,346	-	7,346	Elder Abuse Prevention
DIRECT SERVICES			\$ 3,398,177	\$ -	\$ 3,398,177	
Napa / Solano Area Agency on Aging Admin	Both	· · · · · · · · · · · · · · · · · · ·	344,817	-	344,817	Administration
ADMINISTRATION			\$ 344,817	\$ -	\$ 344,817	
GRAND TOTAL			\$ 3,742,994	\$ -	\$ 3,742,994	

Pending Status:

Awaiting County Administrator's Signature

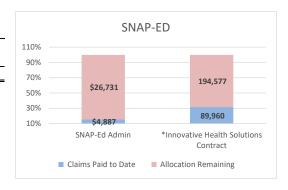
D. ALLOCATED FUNDING EXPENDITURE RATES - ADMINISTRATION AND DIRECT SERVICE CONTRACTORS



PART II: FY 21-22 SNAP-Ed (funding thru Sep 2022)

		Total	,	Allocated	ι	Inallocated	Cla	aims Paid to	Α	llocation
CalFresh/SNAP-Ed	ı	unding	ding Funds Funds Date		Date	Re	emaining			
SNAP-Ed Admin	\$	31,618	\$	31,618	\$	-	\$	4,887	\$	26,731
*Innovative Health Solutions Contract		284,537		284,537		-		89,960		194,577
Total Funding	\$	316,155	\$	316,155	\$	-	\$	94,847	\$	221,308

^{*}The contractor "Innovative Health Solutions" will provide nutritional education and obesity prevention activites for seniors through SNAP-Ed interventions.



PART III: AGING & DISABILITY RESOURCE CONNECTION (ADRC)

PERIOD: 07/01/2022 - 06/30/2023

	 Solano
Total Funding	\$ 183,840
Less: Allocated - Direct Services	 (14,000)
Balance	\$ 169,840

			Allocated	Unallocated	Claims Paid	Allocation
Direct Services Provider	Status	Total Funding	Funds	Funds	to Date	Remaining
Diane Kalijan	Executed	\$ 14.000	\$ 14.000	\$ -	\$ -	\$ 14.000

PART IV: INTERGENERATION AND FALL PREVENTION ACTIVITIES (IF)

PERIOD: 07/01/2022 - 12/31/2024

	Napa	Solano	To	tal	
Total Funding	\$ 172,045	\$ 495,053	\$	667,098	
Less: Allocated - Direct Services FY22-23	(172,045)	(409,760)		(581,805)	
Balance	\$ -	\$ 85,293	\$	85,293	* To be Allocated to Meals on Wheels in FY23/24

				tal Budget				Budget	
FY22-23 Direct Services Provider	Status	Service Area	Α	llocation	- (Claims Paid	R	emaining	Services
Share the Care	Executed	Napa	\$	59,283	\$	-	\$	59,283	Dignity at Home Fall Prevention
Meals on Wheels	Pending 1/	Solano		85,294		-		85,294	Dignity at Home Fall Prevention
Collabria Care	Executed	Napa		17,395		-		17,395	Family Caregiving
North Coast Opportunities	Pending ^{2/}	Solano		50,052		-		50,052	Family Caregiving
Legal Services of Northern California	Pending 3/	Both		369,781		-		369,781	Senior Legal Services
Total Funding			\$	581,805	\$	-	\$	581,805	

Pending:

PART V: AMERICAN RESCUE PLAN ACT (ARPA)

PERIOD: 07/01/2022 - 09/30/2024

Direct Services	\$ 1,844,454
Administration	 195,936
Total Funding	\$ 2,040,390
Less: Allocated	-
Balance	\$ 2,040,390

^{1/} Awaiting Board of Supervisors approval

^{2/} Awaiting County Administrator's signature

^{3/} Contract to be initiated

PART VI: CARES ACT

PERIOD: 09/01/2020 - 09/30/2022

Total Funding - Direct Services	\$:	1,180,975
Less: Total Expended as of July 31, 2022	(:	1,131,461)
Remaining Balance	\$	49,514

			Sı	upportive			
FY2223 Cont	tracts to Expend by 09/30/2022	Contract No.	9	Services	Or	nbudsman	Total
Share the Care	9	AP-2223-47	\$	5,000	\$	-	\$ 5,000
Meals on Whe	eels	AP-2223-48		19,393		-	19,393
Empowered A	ging	AP-2223-31		-		25,121	25,121
Total			\$	24,393	\$	25,121	\$ 49,514

Napa

PART VII: CONSOLIDATED APPROPRIATIONS ACT (CAA)

PERIOD: 12/27/2020 - 09/30/2022

Total Funding	\$	67,373	\$	193,661	\$	261,034			
Less: Allocated - Direct Services		(67,373)		(193,661)		(261,034)			
Balance	\$	-	\$	-	\$	-			
					To	tal Budget		E	Budget
Direct Services Provider	Cor	ntract No	Se	rvice Area	Α	llocation	Claims Paid	Re	maining
Community Action of Napa Valley	AP-	-2122-41		Napa	\$	67,373	\$ 66,312	\$	1,061
Meals on Wheels	AP-	-2122-42		Solano		193,661	160,003		33,658
Total					\$	261,034	\$ 226,315	\$	34,719

Total

Solano

PART VIII: ELDER JUSTICE

PERIOD: 04/01/2020 - 09/30/2022

	Napa	Solano	Total	
Total Funding	\$ 2,171 \$	5,578	\$	7,749
Less: Allocated - Direct Services	(2,171)	(5,578)		(7,749)
Balance	\$ - \$	-	\$	-

			Tota	al Budget				Budget
Direct Services Provider	Contract No	Service Area	All	ocation	C	laims Paid	Re	maining
Molly's Angels	AP-2122-43	Napa	\$	2,171	\$	599	\$	1,572
Empowered Aging	AP-2122-44	Solano		5,578		-		5,578
Total			\$	7,749	\$	599	\$	7,150

PART IX: ROBOTIC COMPANION PET PROJECT

PERIOD: 04/01/2020 - 09/30/2022

	Napa	Solano	Total
Total Funding	\$ 3,423	\$ 1,711	\$ 5,134
Less: Allocated - Direct Services	(3,423)	(1,711)	(5,134)
Balance	\$ -	\$ -	\$ -

		Total Budget						Budget
Direct Services Provider	Contract No	Service Area	All	ocation		Claims Paid	Re	emaining
Molly's Angels	AP-2122-43	Napa	\$	3,423	\$	3,423	\$	-
Empowered Aging	AP-2122-44	Solano		1,711		-		1,711
Total			\$	5,134	\$	3,423	\$	1,711

PART X: VACCINE ACCESS

Innovative Health Solutions

PERIOD: 04/01/2020 - 09/30/2022

		Napa		Solano		Total	
Total Funding	Ş	14,08	L \$	40,476	\$	54,557	
Less: Allocated - Direct Services	S	(14,08	L)	(40,476)		(54,557)	
Balance	Ş	-	\$	-	\$	-	
	_						
					To	tal Budget	
Direct Services Prov	vider	Contract No	S	ervice Area	Δ	Allocation	Claims Paid

AP-2122-45

Both

54,557

Budget Remaining

16,267

38,290