PLANNING AND SERVICE AREA (PSA) 28 NAPA/SOLANO AREA AGENCY ON AGING FY22-23 FISCAL REPORT AS OF AUGUST 31, 2022

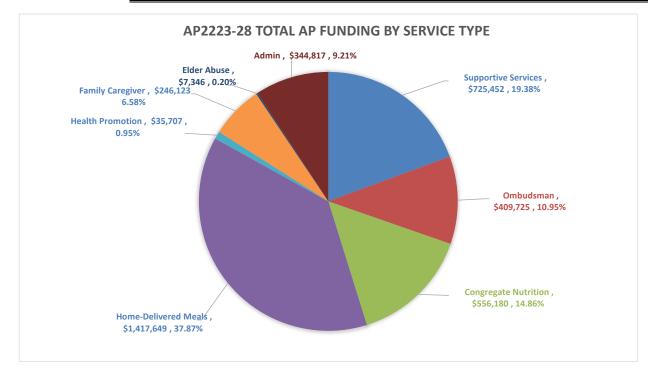
PART I: FY22/23 AP Funding Disribution - PSA 28

PERIOD: 07/01/2022 - 06/30/2023

A. TOTAL FEDERAL & STATE FUNDING (Funding Level and Allocation Status)

Updated Baseline (Inc. Adj/Trans) One Time Only (OTO) Total Funding - AP2223-28 Less: Allocated Funds Unallocated Funds

9	Supportive			(Congregate		Home-		Health		Family					
	Services	Or	mbudsman		Nutrition	De	livered Meals	Pr	omotion	(Caregiver	Elc	ler Abuse	Admin	1	Γotal
\$	725,452	\$	409,725	\$	556,180	\$	1,417,649	\$	35,707	\$	246,123	\$	7,346	\$ 344,817	\$ 3,	742,999
\$	-	\$	-	\$	-	\$	-	\$	-	\$	-	\$	-	\$ -	\$	
\$	725,452	\$	409,725	\$	556,180	\$	1,417,649	\$	35,707	\$	246,123	\$	7,346	\$ 344,817	\$ 3,	742,999
	(725,452)		(409,725)		(556,180)		(1,417,644)		(35,707)		(246,123)		(7,346)	(344,817)	(3,	742,994)
\$	-	\$	-	\$	-	\$	5	\$	-	\$	-	\$	-	\$ -	\$	5



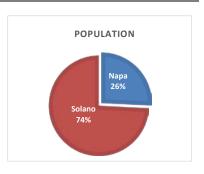
B. CONTRACT FUNDING ALLOCATIONS BY SERVICE AREA

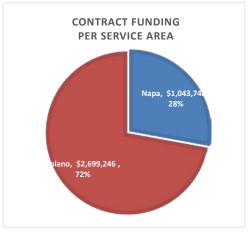
	Sι	upportive			Co	ongregate		Home-		Health		Family					
Service Area	5	Services	On	nbudsman	Ν	Nutrition	Deli	vered Meals	Pr	omotion	C	Caregiver	Eld	er Abuse	Admin	Total	% to Total
Napa	\$	148,525	\$	162,290	\$	141,045	\$	358,720	\$	-	\$	63,475	\$	7,346	\$ -	\$ 881,401	23.55%
Solano		363,955		247,435		405,851		1,032,208		-		182,648		-	-	\$ 2,232,097	59.63%
Both		212,972		-		9,284		26,716		35,707		-		-	344,817	\$ 629,496	16.82%
Total	\$	725,452	\$	409,725	\$	556,180	\$	1,417,644	\$	35,707	\$	246,123	\$	7,346	\$ 344,817	\$ 3,742,994	100.00%

	Contracts	Serving			Contracts	Serving		
	Napa or S	Solano			Both Cou	nties **		
Service Area	Amount	%		l	Amount	%	Total	%
Napa	\$ 881,401	28.31	% :	\$	162,347	25.79%	\$ 1,043,748	27.89%
Solano	2,232,097	71.69	%		467,149	74.21%	\$ 2,699,246	72.11%
Total	\$ 3,113,498	100.00	% :	\$	629,496	100.00%	\$ 3,742,994	100.00%

County	Population	%
Napa	39,362	25.79%
Solano	113,277	74.21%
Total	152,639	100.00%

^{**}Percentage of allocation are based on prorated share of population served in each County as Provided by California Department of Aging (2022 Statistical Data)

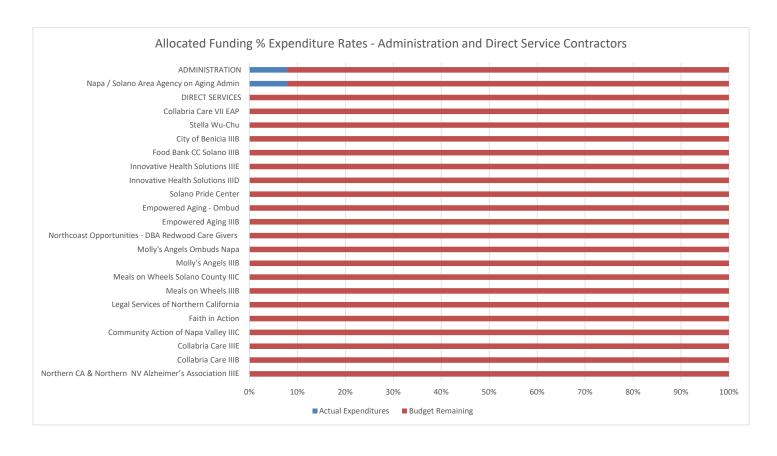




C. CONTRACT STATUS AND ACTUAL EXPENDITURES

			T	otal	Cla	ims	Budget	
Provider	Service Area	Contract No.	Bu	ıdget	P	aid	Remaining	Services
Northern CA & Northern NV Alzheimer's	Solano	AP-2223-14		30,305		-	30,305	Caregiver: Info Services, Access Assistance, Support Services
Association IIIE								
Collabria Care IIIB	Napa	AP-2223-09		61,024		-	61,024	Supportive Services: Info and Assist, Outreach, Registry, Case Mgmt
Collabria Care IIIE	Napa	AP-2223-29		63,475		-	63,475	Family Caregiver
Community Action of Napa Valley IIIC	Napa	AP-2223-01		499,765		-	499,765	Congregate Meals, Home Delivered Meals, and Nutrition Education
Faith in Action	Solano	AP-2223-02		61,182		-	61,182	Transportation
Legal Services of Northern California	Both	AP-2223-05	:	128,297		-	128,297	Legal Services
Meals on Wheels IIIB	Solano	AP-2223-27		91,773		-	91,773	Info and Assist, Case Management
Meals on Wheels Solano County IIIC	Solano	AP-2223-06	1,	438,059		-	1,438,059	Congregate Meals, Home Delivered Meals, and Nutrition Education
Molly's Angels IIIB	Napa	AP-2223-08		87,501		-	87,501	Supportive Services: Transportation and Telephone Reassurance
Molly's Angels Ombuds Napa	Napa	AP-2223-26		162,290		-	162,290	Ombudsman Services
Northcoast Opportunities - DBA Redwood Care	Solano	AP-2223-16		127,058		-	127,058	Caregiver: Support Services, Respite Care
Empowered Aging IIIB	Solano	AP-2223-28		81,773		-	81,773	Supportive Services: Tel Reassurrance, Visiting
Empowered Aging - Ombud	Solano	AP-2223-10		247,435		-	247,435	Ombudsman Services
Solano Pride Center	Solano	AP-2223-17		78,794		-	78,794	Supportive Services: Telephone Reassurance, Case Management, Peer Counsel
Innovative Health Solutions IIID	Both	AP-2223-21		35,707		-	35,707	Disease Prevention and Health Promotion
Innovative Health Solutions IIIE	Solano	AP-2223-30		25,285		-	25,285	Family Caregiver
Food Bank CC Solano IIIB	Solano	AP-2223-39		50,433		-	50,433	Supportive Services: Cash Aid/Material Assistance
City of Benicia IIIB	Both	AP-2223-40		84,675		-	84,675	Supportive Services: Cash Aid/Material Assistance
Stella Wu-Chu	Both	AP-2223-11		36,000		-	36,000	Senior Nutrition Program Guidance, Inspection and Education
Collabria Care VII EAP	Napa	AP-2223-46		7,346		-	7,346	Elder Abuse Prevention
DIRECT SERVICES			\$ 3,	398,177	\$	-	\$ 3,398,177	
Napa / Solano Area Agency on Aging Admin	Both			344,817		27,072	317,745	Administration
ADMINISTRATION			\$	344,817	\$	27,072	\$ 317,745	
GRAND TOTAL			\$ 3,	742,994	\$	27,072	\$ 3,715,922	
PERCENTAGE				100.00%		0.72%	99.28%	

D. ALLOCATED FUNDING EXPENDITURE RATES - ADMINISTRATION AND DIRECT SERVICE CONTRACTORS



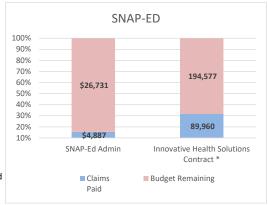
PART II: SNAP-ED AND CALFRESH EXPANSION

FFY 2022 SNAP-ED

PERIOD: 10/01/2021 - 09/30/2022

		Total	Claims		Budget
SNAP-Ed/CalFresh Health Living	%	Budget	Paid	F	Remaining
SNAP-Ed Admin	10%	\$ 31,618	\$ 4,887	\$	26,731
Innovative Health Solutions Contract *	90%	284,537	89,960		194,577
Total Funding	100%	\$ 316,155	\$ 94,847	\$	221,308

^{*}The contractor "Innovative Health Solutions" will provide nutritional education and obesity prevention activites for seniors through SNAP-Ed interventions.



FFY 2023 SNAP-ED

PERIOD: 10/01/2022 - 09/30/2023

		Total	Claims		Budget
SNAP-Ed/CalFresh Health Living	%	Budget	Paid	- 1	Remaining
SNAP-Ed Admin	10%	\$ 34,119	\$ -	\$	34,119
Innovative Health Solutions Contract **	90%	307,071	-		307,071
Total Funding	100%	\$ 341,190	\$ -	\$	341,190

^{**}Contract to be initiated.

FFY 2023 CALFRESH EXPANSION

PERIOD: 10/01/2022 - 09/30/2023

		Total		Claims		Budget	
%	E	Budget		Paid	Remaining		
100%	\$	52,435	\$	-	\$	52,435	
100%	\$	52,435	\$	-	\$	52,435	
	100%	100% \$	% Budget 100% \$ 52,435	% Budget 100% \$ 52,435 \$	% Budget Paid 100% \$ 52,435 \$ -	% Budget Paid Re 100% \$ 52,435 \$ - \$	

^{***}Contract to be initiated.

PART III: AGING & DISABILITY RESOURCE CONNECTION (ADRC)

PERIOD: 07/01/2022 - 06/30/2023

	Solano
Total Funding	\$ 183,840
Less: Allocated - Direct Services	(14,000)
Balance	\$ 169,840

				Total	Claims	В	udget
Direct Services Provider	Contract No.	Contract Period	1	Budget	Paid	Re	maining
Diane Kaljian	AD-2223-02	8/1/2022 - 6/30/2023	\$	14,000	\$ -	\$	14,000

PART IV: INTERGENERATION AND FALL PREVENTION ACTIVITIES (IF)

PERIOD: 07/01/2022 - 12/31/2024

	Napa	Solano	Tot	tal	
Total Funding	\$ 172,045 \$	495,053	\$	667,098	
Less: Allocated - Direct Services FY22-23	(124,361)	(272,553)		(396,914)	
Balance	\$ 47,684 \$	222,500	\$	270,184	* To be Allocated to Meals on Wheels and Legal Services of Northern California in FY23/24

					Total	Claims		Budget	
FY22-23 Direct Services Provider	Contract No.	Service Area	Contract Period	E	Budget	Paid	Re	emaining	Services
Share the Care	IF-2223-02	Napa	9/1/2022 - 6/30/2023	\$	59,283	\$ -	\$	59,283	Dignity at Home Fall Prevention
Meals on Wheels	IF-2223-01	Solano	9/1/2022 - 6/30/2023		85,294	-		85,294	Dignity at Home Fall Prevention
Collabria Care	IF-2223-03	Napa	9/1/2022 - 6/30/2023		17,395	-		17,395	Family Caregiving
North Coast Opportunities	IF-2223-04	Solano	9/1/2022 - 6/30/2023		50,052	-		50,052	Family Caregiving
Legal Services of Northern California	Pending 1/	Both			184,890	-		184,890	Senior Legal Services
Total Funding				\$	396,914	\$ -	\$	396,914	

Pending Status

^{1/}Contracting process started

PART V: AMERICAN RESCUE PLAN ACT (ARPA)

PERIOD: 04/01/2021 - 09/30/2024

Direct Services	\$ 1,844,454
Administration	195,936
Total Funding	\$ 2,040,390
Less: Allocated	-
Balance	\$ 2,040,390

PART VI: CARES ACT

PERIOD: 04/01/2020 - 09/30/2022

Total Funding - Direct Services \$ 1,180,975 Less: Total Expended as of July 31, 2022 (1,131,461) Remaining Balance \$ 49,514

				Supportive				Total	Claims		Budget																					
FY2223 Contracts to Expend by 09/30/2022	Contract No.	Service Area	Contract Period	Services Ombudsma		Services		Services		Services		Services		Services		Services		Services		Services		Services		Services Ombudsm		Services Ombi		E	Budget	Paid	Re	emaining
Share the Care	AP-2223-47	Napa	7/1/2022 - 9/30/2022	\$	5,000	\$	-	\$	5,000		\$	5,000																				
Meals on Wheels	AP-2223-48	Solano	7/1/2022 - 9/30/2022		19,393		-		19,393		\$	19,393																				
Empowered Aging	AP-2223-31	Solano	7/1/2022 - 9/30/2022		-		25,121		25,121		\$	25,121																				
Total				\$	24,393	\$	25,121	\$	49,514	\$ -	\$	49,514																				

PART VII: CONSOLIDATED APPROPRIATIONS ACT (CAA)

PERIOD: 12/27/2020 - 09/30/2022

	Napa	Solano	Tot	al
Total Funding	\$ 67,373	\$ 193,661	\$	261,034
Less: Allocated - Direct Services	(67,373)	(193,661)		(261,034)
Balance	\$ -	\$ -	\$	-

					Total		Claims	Е	Budget		
Direct Services Provider	Contract No	Service Area	Contract Period	Budget		Period Budget		Paid		Remaining	
Community Action of Napa Valley	AP-2122-41	Napa	12/1/2021 - 9/30/2022	\$	67,373	\$	66,312	\$	1,061		
Meals on Wheels	AP-2122-42	Solano	2/1/2022 - 9/30/2022		193,661		160,003		33,658		
Total				\$	261,034	\$	226,315	\$	34,719		

PART VIII: ELDER JUSTICE

PERIOD: 04/01/2020 - 09/30/2022

	Napa	Solano	Total	
Total Funding	\$ 2,171	\$ 5,578	\$	7,749
Less: Allocated - Direct Services	(2,171)	(5,578)		(7,749)
Balance	\$ -	\$ -	\$	-

				Total d Budget		Claims Paid			
Direct Services Provider	Contract No	Service Area	Contract Period						
Molly's Angels	AP-2122-43	Napa	12/1/2021 - 9/30/2022	\$	2,171	\$	599	\$	1,572
Empowered Aging	AP-2122-44	Solano	1/1/2022 - 9/30/2022		5,578		-		5,578
Total				\$	7,749	\$	599	\$	7,150

PART IX: ROBOTIC COMPANION PET PROJECT

PERIOD: 04/01/2020 - 09/30/2022

	Napa			Solano	Total
Total Funding	\$	3,423	\$	1,711	\$ 5,134
Less: Allocated - Direct Services		(3,423)		(1,711)	(5,134)
Balance	\$	-	\$	-	\$ -

					Total		Claims		udget
Direct Services Provider	Contract No	t No Service Area Contract Period		В	Budget		Paid		maining
Molly's Angels	AP-2122-43	Napa	12/1/2021 - 9/30/2022	\$	3,423	\$	3,423	\$	-
Empowered Aging	AP-2122-44	Solano	1/1/2022 - 9/30/2022		1,711		-		1,711
Total				\$	5,134	\$	3,423	\$	1,711

PART X: VACCINE ACCESS

PERIOD: 04/01/2021 - 09/30/2022

	Napa			Solano	Total
Total Funding	\$	14,081	\$	40,476	\$ 54,557
Less: Allocated - Direct Services		(14,081)		(40,476)	(54,557)
Balance	\$	-	\$	-	\$ -

				Total	Claims	Budget
Direct Services Provider	Contract No	Service Area	Contract Period	Budget	Paid	Remaining
Innovative Health Solutions	AP-2122-45	Both	2/1/2022 - 9/30/2022	54,557	38,290	16,267