PLANNING AND SERVICE AREA (PSA) 28 NAPA/SOLANO AREA AGENCY ON AGING FY22-23 FISCAL REPORT AS OF NOVEMBER 30, 2022

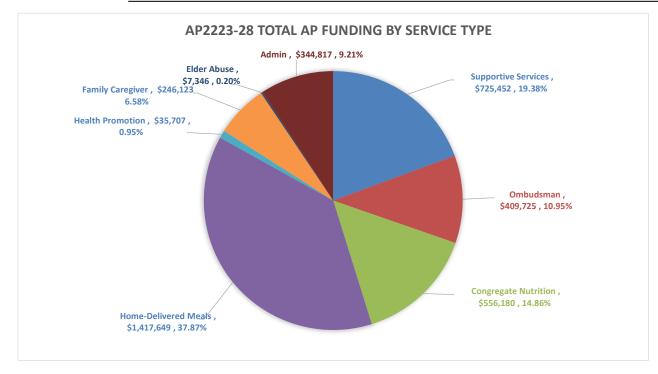
PART I: FY22/23 AP Funding Disribution - PSA 28

PERIOD: 07/01/2022 - 06/30/2023

A. TOTAL FEDERAL & STATE FUNDING (Funding Level and Allocation Status)

Updated Baseline (Inc. Adj/Trans) One Time Only (OTO) Total Funding - AP2223-28 Less: Allocated Funding Unallocated Funding

S	upportive			C	ongregate		Home-		Health	Family				
	Services	Or	nbudsman	1	Nutrition	Del	ivered Meals	Pr	omotion	Caregiver	Elc	der Abuse	Admin	Total
\$	725,452	\$	409,725	\$	556,180	\$	1,417,649	\$	35,707	\$ 246,123	\$	7,346	\$ 344,817	\$ 3,742,999
\$	-	\$	-	\$	-	\$	-	\$	-	\$ -	\$	-	\$ -	\$ -
\$	725,452	\$	409,725	\$	556,180	\$	1,417,649	\$	35,707	\$ 246,123	\$	7,346	\$ 344,817	\$ 3,742,999
	(725,452)		(409,725)		(556,180)		(1,417,644)		(35,707)	(246,123)		(7,346)	(344,817)	(3,742,994)
\$	-	\$	-	\$	-	\$	5	\$	-	\$ -	\$	-	\$ -	\$ 5



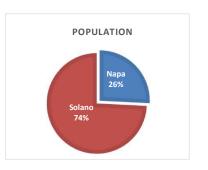
B. CONTRACT FUNDING ALLOCATIONS BY SERVICE AREA

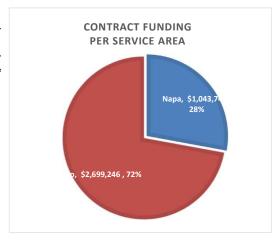
	Sı	upportive			C	Congregate		Home-		Health	Family					
Service Area	9	Services	On	nbudsman		Nutrition	Del	ivered Meals	Pr	omotion	Caregiver	Eld	er Abuse	Admin	Total	% to Total
Napa	\$	148,525	\$	162,290	\$	141,045	\$	358,720	\$	-	\$ 63,475	\$	7,346	\$ -	\$ 881,401	23.55%
Solano		363,955		247,435		405,851		1,032,208		-	182,648		-	-	\$ 2,232,097	59.63%
Both		212,972		-		9,284		26,716		35,707	-		-	344,817	\$ 629,496	16.82%
Total	\$	725,452	\$	409,725	\$	556,180	\$	1,417,644	\$	35,707	\$ 246,123	\$	7,346	\$ 344,817	\$ 3,742,994	100.00%

	Contracts S	erving	Contracts	Serving		
	Napa or So	olano	Both Cou	nties **		
Service Area	Amount	%	Amount	%	Total	%
Napa	\$ 881,401	28.31%	\$ 162,347	25.79%	\$ 1,043,748	27.89%
Solano	2,232,097	71.69%	467,149	74.21%	\$ 2,699,246	72.11%
Total	\$ 3,113,498	100.00%	\$ 629,496	100.00%	\$ 3,742,994	100.00%

County	Population	%
Napa	39,362	25.79%
Solano	113,277	74.21%
Total	152,639	100.00%

^{**}Percentage of allocation are based on prorated share of population served in each County as Provided by California Department of Aging (2022 Statistical Data)

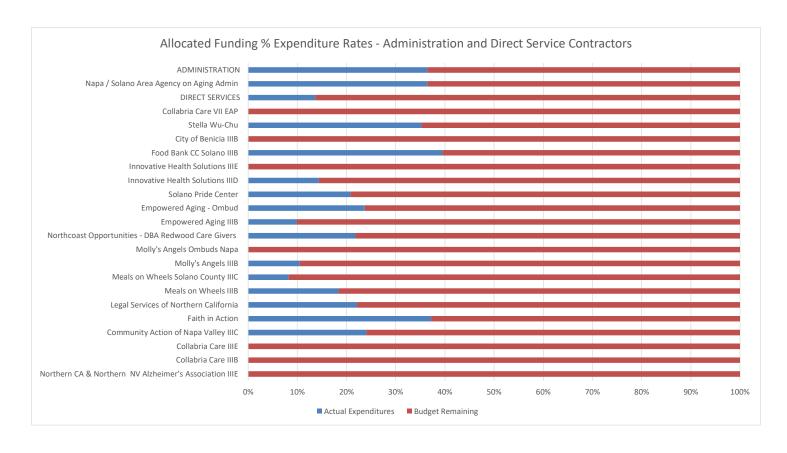




C. CONTRACT STATUS AND ACTUAL EXPENDITURES

			Total	Claims	Budget	
Provider	Service Area	Contract No.	Budget	Paid	Remaining	Services
Northern CA & Northern NV Alzheimer's	Solano	AP-2223-14	30,305	-	30,305	Caregiver: Info Services, Access Assistance, Support Services
Association IIIE						
Collabria Care IIIB	Napa	AP-2223-09	61,024	-	61,024	Supportive Services: Info and Assist, Outreach, Registry, Case Mgmt
Collabria Care IIIE	Napa	AP-2223-29	63,475	-	63,475	Family Caregiver
Community Action of Napa Valley IIIC	Napa	AP-2223-01	499,765	120,048	379,717	Congregate Meals, Home Delivered Meals, and Nutrition Education
Faith in Action	Solano	AP-2223-02	61,182	22,749	38,433	Transportation
Legal Services of Northern California	Both	AP-2223-05	128,297	28,382	99,915	Legal Services
Meals on Wheels IIIB	Solano	AP-2223-27	91,773	16,859	74,914	Info and Assist, Case Management
Meals on Wheels Solano County IIIC	Solano	AP-2223-06	1,438,059	118,074	1,319,985	Congregate Meals, Home Delivered Meals, and Nutrition Education
Molly's Angels IIIB	Napa	AP-2223-08	87,501	9,164	78,337	Supportive Services: Transportation and Telephone Reassurance
Molly's Angels Ombuds Napa	Napa	AP-2223-26	162,290	-	162,290	Ombudsman Services
Northcoast Opportunities - DBA Redwood Care	Solano	AP-2223-16	127,058	27,734	99,324	Caregiver: Support Services, Respite Care
Empowered Aging IIIB	Solano	AP-2223-28	81,773	8,125	73,648	Supportive Services: Tel Reassurrance, Visiting
Empowered Aging - Ombud	Solano	AP-2223-10	247,435	58,698	188,737	Ombudsman Services
Solano Pride Center	Solano	AP-2223-17	78,794	16,382	62,412	Supportive Services: Telephone Reassurance, Case Management, Peer Counseling
Innovative Health Solutions IIID	Both	AP-2223-21	35,707	5,135	30,572	Disease Prevention and Health Promotion
Innovative Health Solutions IIIE	Solano	AP-2223-30	25,285	-	25,285	Family Caregiver
Food Bank CC Solano IIIB	Solano	AP-2223-39	50,433	19,909	30,524	Supportive Services: Cash Aid/Material Assistance
City of Benicia IIIB	Both	AP-2223-40	84,675	-	84,675	Supportive Services: Cash Aid/Material Assistance
Stella Wu-Chu	Both	AP-2223-11	36,000	12,700	23,300	Senior Nutrition Program Guidance, Inspection and Education
Collabria Care VII EAP	Napa	AP-2223-46	7,346	-	7,346	Elder Abuse Prevention
DIRECT SERVICES			\$ 3,398,177 \$	463,959	\$ 2,934,218	
Napa / Solano Area Agency on Aging Admin	Both		344,817	125,560	219,257	Administration
ADMINISTRATION			\$ 344,817 \$	125,560	\$ 219,257	
GRAND TOTAL			\$ 3,742,994 \$	589,519	\$ 3,153,475	
PERCENTAGE			100.00%	15.75%	84.25%	

D. ALLOCATED FUNDING EXPENDITURE RATES - ADMINISTRATION AND DIRECT SERVICE CONTRACTORS

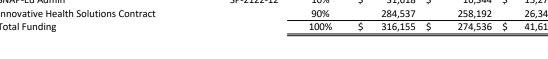


PART II: SNAP-ED AND CALFRESH EXPANSION

FFY 2022 SNAP-ED

PERIOD: 10/01/2021 - 09/30/2022

			Total		Claims		Budget
SNAP-Ed/CalFresh Health Living	Contract No.	%	Budget		Paid	Re	maining
SNAP-Ed Admin	SP-2122-12	10%	\$ 31,618	\$	16,344	\$	15,274
Innovative Health Solutions Contract		90%	284,537		258,192		26,345
Total Funding		100%	\$ 316,155	\$	274,536	\$	41,619



FFY 2023 SNAP-ED

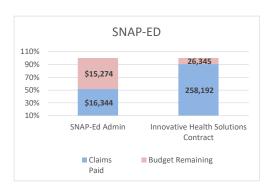
PERIOD: 10/01/2022 - 09/30/2023

			Total	Claims		Budget
SNAP-Ed/CalFresh Health Living	Contract No.	%	Budget	Paid	R	emaining
SNAP-Ed Admin	SP-2223-12	10%	\$ 34,119	\$ -	\$	34,119
Innovative Health Solutions Contract		90%	307,071	-		307,071
Total Funding		100%	\$ 341,190	\$ -	\$	341,190

FFY 2023 CALFRESH EXPANSION

PERIOD: 10/01/2022 - 09/30/2023

				Total	Claims		Budget
CalFresh Expansion	Contract No.	%	1	Budget	Paid	Re	maining
Food Bank of Contra Costa and Solano County	Pending	100%	\$	52,435	\$ -	\$	52,435
Total Funding		100%	\$	52,435	\$ -	\$	52,435



PART III: AGING & DISABILITY RESOURCE CONNECTION (ADRC)

PERIOD: 07/01/2022 - 06/30/2023

	Solano
Total Funding	\$ 183,840
Less: Allocated - Direct Services	(132,440)
Balance	\$ 51,400

			Total	Claims		Budget
Direct Services Provider	Contract No.	Contract Period	Budget	Paid	R	emaining
Diane Kaljian	AD-2223-02	8/1/2022 - 6/30/2023	\$ 14,000	\$ -	\$	14,000
Independent Living resources of Solano & CC	Pending		 118,440	-		118,440
			\$ 132,440	\$ -	\$	132,440

PART IV: INTERGENERATION AND FALL PREVENTION ACTIVITIES (IF)

PERIOD: 07/01/2022 - 12/31/2024

Napa		Solano	Tot	tal
\$ 172,045	\$	495,053	\$	667,098
(124,361)		(272,553)		(396,914)
\$ 47,684	\$	222,500	\$	270,184
\$	(124,361)	\$ 172,045 \$ (124,361)	\$ 172,045 \$ 495,053 (124,361) (272,553)	\$ 172,045 \$ 495,053 \$ (124,361) (272,553)

^{*} To be Allocated to Meals on Wheels and Legal Services of Northern California in FY23/24

				Total	Claims	Budget	
FY22-23 Direct Services Provider	Contract No.	Service Area	Contract Period	Budget	Paid	Remaining	Services
Meals on Wheels *	IF-2223-01	Solano	09/01/22 - 06/30/23	\$ 85,294 \$	-	\$ 85,294	Dignity at Home Fall Prevention
Share the Care	IF-2223-02	Napa	09/01/22 - 06/30/23	59,283	-	59,283	Dignity at Home Fall Prevention
Collabria Care	IF-2223-03	Napa	09/01/22 - 06/30/23	17,395	-	17,395	Family Caregiving
North Coast Opportunities	IF-2223-04	Solano	09/01/22 - 06/30/23	50,052	-	50,052	Family Caregiving
Legal Services of Northern California	IF-2223-05	Both	01/01/23 - 12/31/23	184,890	-	184,890	Senior Legal Services
Total Funding				\$ 396,914 \$	-	\$ 396,914	- -

^{*} Total contract amount is \$125,294: \$85,294 IF grant and \$40,000 YDWN

PART V: AMERICAN RESCUE PLAN ACT (ARPA)

PERIOD: 07/01/2022 - 09/30/2024

	 Total	III B	III C1	III C2	III D	III E	VII
Total Funding	\$ 2,040,390	\$ 665,891	\$ 434,277 \$	651,415	\$ 63,694	\$ 207,765 \$	17,348
Less: Allocated (Admin)	(195,936)	(66,589)	(43,428)	(65,142)	-	(20,777)	-
Less: Allocated (Direct Services)	(985,921)	(236,060)	-	(568,561)	(63,694)	(117,606)	-
Unallocated Funding	\$ 1,054,469	\$ 429,831	\$ 434,277 \$	82,854	\$ -	\$ 90,159 \$	17,348

				Total	Claims		В	udget
FY22-23 Direct Services Provider	Funding Type	Contract No.	Service Area	Budget	Paid		Rei	maining
City of Benicia	III B	Pending	Both	\$ 45,000	\$	-	\$	45,000
Community Action of Napa Valley	III C2	Pending	Napa	126,000		-		126,000
Collabria Care	III B	Pending	Napa	20,000		-		20,000
Collabria Care	III E	Pending	Napa	48,224		-		48,224
Faith in Action	III B	Pending	Sola	14,000		-		14,000
Innovative Health Solutions	III B	Pending	Solano	50,000		-		50,000
Innovative Health Solutions	III C2	Pending	Solano	160,000		-		160,000
Innovative Health Solutions	III D	Pending	Both	63,694		-		63,694
Meals on Wheels	III C2	Pending	Solano	282,561		-		282,561
Meals on Wheels	III B	Pending	Solano	16,000		-		16,000
Molly's Angels	III B	Pending	Napa	11,000		-		11,000
Redwood Care	III E	Pending	Solano	69,382		-		69,382
Share the Care Napa Valley	III B	Pending	Napa	42,560		-		42,560
Solano Pride	III B	Pending	Solano	37,500		-		37,500
				\$ 985,921	\$	-	\$	985,921

PART VI: NUTRITION INFRASTRUCTURE (NI)

PERIOD: 10/01/2022 - 12/31/2024

Total Funding (Direct Services)\$ 833,254Less: Allocated(646,798)Unallocated Funding\$ 186,456

			Total		Claims			Budget		
FY22-23 Direct Services Provider	Contract No.	act No. Budget					Remaining			
Innovative Health Solutions	Pending	\$	460,118	\$		-	\$	460,118		
Meals on Wheels	Pending		186,680			-		186,680		
		\$	646,798	\$		-	\$	646,798		

PART VII: OTHERS

			Total		Total			
Funding	End Date	e Funding		Expended		Balance		% Used
CARES Act	09/30/22	\$	1,180,975	\$	1,173,282	\$	7,693	99%
Consolidated Appropriations Act (CAA)	09/30/22	\$	261,034	\$	261,034	\$	-	100%
Elder Justice	09/30/22	\$	7,749	\$	2,171	\$	5,578	28%
Robotic Companion Per Project	09/30/22	\$	5,134	\$	4,985	\$	149	97%
Vaccine Access	09/30/22	\$	54,557	\$	54,557	\$	-	100%